

SELECTING


PLANTS

FOR

POLLINATORS



A GUIDE FOR GARDENERS, FARMERS, AND LAND MANAGERS IN THE



OKANAGAN HIGHLANDS ECOREGION

OSOYOOS,

OLIVER,

CAWSTON,

AND KALEDON



TABLE OF CONTENTS

WHY SUPPORT POLLINATORS?	4
GETTING STARTED	5
OKANAGAN HIGHLANDS	6
MEET THE POLLINATORS	8
PLANT TRAITS	10
DEVELOPING PLANTINGS	12
FARMS	13
PUBLIC LANDS	14
HOME LANDSCAPES	15
PLANTS THAT ATTRACT POLLINATORS	16
NOTES	2
HABITAT HINTS	24
HABITAT AND NESTING REQUIREMENTS	25
S.H.A.R.E.	26
CHECKLIST	26
RESOURCES AND FEEDBACK	27

This is one of several guides for different regions of North America. We welcome your feedback to assist us in making the future guides useful. Please contact us at

feedback@pollinator.org

SELECTING PLANTS FOR POLLINATORS

A GUIDE FOR
GARDENERS, FARMERS,
AND LAND MANAGERS

IN THE

OKANAGAN HIGHLANDS
ECOREGION

OSOYOOS.

OLIVER,

CAWSTON,

AND KALEDON

A NAPPC AND POLLINATOR PARTNERSHIP CANADA™ PUBLICATION

WHY SUPPORT POLLINATORS?

IN THEIR 1996 BOOK, *The Forgotten Pollinators*, Buchmann and Nabhan estimated that animal pollinators are needed for the reproduction of 90% of flowering plants and one third of human food crops. Each of us depends on these industrious pollinators in a practical way to provide us with the wide range of foods we eat. In addition, pollinators are part of the intricate web that supports the biological diversity in natural ecosystems that helps sustain our quality of life.

Abundant and healthy populations of pollinators can improve fruit set and quality, and increase fruit size. In farming situations this increases production per hectare. In the wild, biodiversity increases and wildlife food sources increase. Agricultural production in the Okanagan Highlands ecoregion is mostly for fruit-tree and grape production, but also includes grazing, irrigated forage production, berries, nuts, and greenhouse production. Many of these crops rely on honey bees and native bees for pollination. British Columbia supports over 450 native species of bees. With over 350 of these species being native to the Okanagan, this region supports the highest diversity of native pollinator species in all of Canada! Honey bees pollinate more than \$4 billion worth of crops in Canada each year.

Unfortunately, the numbers of many native pollinators are declining. They are threatened by habitat loss, disease, climate change, and the excessive and inappropriate use of pesticides. As a result, research and conservation efforts to support pollinators have increased. Honey bee colony losses have significantly impacted beekeepers. Parasites, disease, pesticide use, insufficient nutrition, and transportation practices all impact honey bee health, and this in turn can impact the commercial pollination services honey bees provide. The efforts to understand the threats to commercial bees should help us understand other pollinators and their roles in the environment as well.

It is imperative that we take immediate steps to help pollinator populations thrive. The beauty of the situation is that by supporting pollinators' need for habitat, we support our own needs for food and support diversity in the natural world.

Thank you for taking time to consult this guide. By adding plants to your landscape that provide food and shelter for pollinators throughout their active seasons and by adopting pollinator friendly landscape practices, you can make a difference to both the pollinators and the people that rely on them.

FLOWERING PLANTS **ACROSS WILD.** FARMED AND EVEN URBAN LANDSCAPES **ACTUALLY FEED THE** TERRESTRIAL WORLD. AND POLLINATORS ARE THE GREAT **CONNECTORS WHO ENABLE THIS GIANT FOOD SYSTEM TO** WORK FOR ALL WHO

Val Docini Executive Director Pollinator Partnership ROGER LANG, CHAIRMAN,
 POLLINATOR PARTNERSHIP

EAT... INCLUDING US.





THIS REGIONAL GUIDE IS JUST ONE in a series of plant selection tools designed to provide you with information on how to plant local native plants for pollinators. Each of us can have a positive impact by providing the essential habitat requirements for pollinators including food, water, shelter, and enough space to raise their young.

Pollinators travel through the landscape without regard to property ownership or provincial boundaries. We've chosen to use the ecoregional classification system and to underscore the connections between climate and vegetation types that affect the diversity of pollinators in the environment.

The Canadian ecoregions are based on the National Ecological Framework Report. The National Ecological Framework for Canada is a system created as a management tool and is used to predict responses to land management practices throughout large areas. This guide addresses pollinator-friendly land management practices in what is known as the Okanagan Highlands ecoregion. The Okanagan Highlands ecoregion encompasses the southern-most section of the Interior Plateau on the mainland of British Columbia, east of the Coast and Cascade Mountains, and into Washington State in the US. The Kettle River Valley is the eastern boundary of this ecoregion.

The seasonal cycle of sun and shade within the forests has created a changing pattern of bloom time for food plants and shelter needs for foraging, nesting, and migrating pollinators. Farms and residential areas provide a diverse range of soil types in both sunny and shady areas. With this diversity of locations many different species of plants may be

used to improve pollinator habitats where they are lacking.

Long before there were homes and farms in the Okanagan Highlands ecoregion, natural vegetation provided essential opportunities for wildlife, including pollinators. Farmers, land managers, and gardeners in this region have a wide palette of plants to use in the landscape. In choosing plants, aim to create habitat for pollinators that allow adequate food, shelter, and water sources. Most pollinators have very small home ranges. You will make a difference by understanding the vegetation patterns on the farm, forest, or neighbour's yard adjacent to your property. With this information in hand, your planting choices will better support the pollinators' need for food and shelter as they move through the landscape.

UNDERSTANDING THE OKANAGAN HIGHLANDS

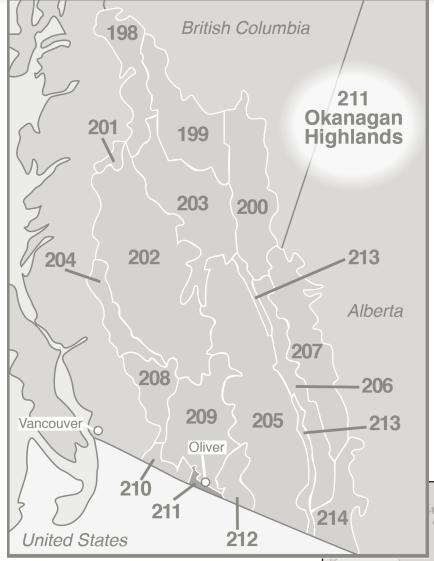


- The topography is characterized by rounded ridges of moderate relief and deep, wide valleys often occupied by large elongated lakes.
- Not sure about which region you live or work in? Go to www. pollinator.org/guides and click on Ecoregion Locator for help.
- The mean summer temperature of the major valleys is 16.5°C and the mean winter temperature is -1.5°C. Summer temperatures can reach highs of above 30°C.
- Mean annual precipitation ranges 250 mm in the very dry valleys to 300-400 mm on the plateau surface.
- ₩ High summer temperatures above 30°C are common. In the South Okanagan, the mean July daily temperature is above 22° C.
- Which Lies within the rainshadow of the Coast and Cascade Mountains to the west, making this ecoregion one of the hottest and driest in Canada. The valley bottoms are characterized by hot, dry summers and moderately cold winters with little snowfall.

CHARACTERISTICS

- Forest cover ranges from lodgepole pine with trembling aspen, white spruce, and Douglas-fir on the plateau to Douglas-fir and pine grass at moderate mid-slope elevations.
- Walley bottoms are covered by a parkland of scattered ponderosa pine in a matrix of bluebunch wheat grass and sagebrush and at lowest elevations by sagebrush, bluebunch wheat grass, blue grass and June-grass.
- The ecoregion contains most of the remaining grasslands, shrub-steppe, and low-elevation dry forests in British Columbia, including the Antelope-brush ecosystem which is one of the four most endangered ecosystems in Canada.
- Solution of Scalar Consistency of Scalar Con
- M Land-use pressures are high in the valleys. Along with increasing residential population, grazing, irrigated forage production, and fruit orchards are common.
- Approximately 40,000 ha of the ecoregion is farmland, with intensive residential and agricultural land use characterizing much of the region.
- Methods The Okanagan Valley is one of the four significant agricultural areas in BC. Orchards, vineyards, and cash crops take advantage of favourable soil conditions. The majority of BC's tree fruit is produced here, and recent expansion of late-season grape and cherry farming is further enlarging the sector.





Montane Cordillera Ecoregions

198 Skeena Moutains

199 Omineca Mountains

200 Central Canadian Rocky Mountains

201 Bulkley Ranges

202 Fraser Plateau

203 Fraser Basin

204 Chilcotin Ranges

205 Columbia Mountains and Highlands

206 Western Continental Ranges

207 Eastern Continental Ranges

208 Interior Transition Ranges

209 Thompson-Okanagan Plateau

210 Okanagan Range

211 Okanagan Highlands

212 Selkirk-Bitterroot Foothills

213 Southern Rocky Mountain Trench

214 Northern Continental Divide

Okanagan Highlands includes:

Osoyoos,

Oliver.

Cawston,

and Kaledon



MEET THE POLLINATORS



Rufous Hummingbird, a year-round species in the Okanagan Highlands ecoregion.

Baird's Swallowtail



WHO ARE THE POLLINATORS?

BEES

Bees are the best documented pollinators in the natural and agricultural landscapes of the Okanagan Highlands ecoregion. A wide range of wild and crop plants, including plants in the Aster and Rose Families, agricultural crop, specialty crop, and some forage crops, all benefit from bee pollinators.

Most of us are familiar with the colonies of honey bees that have been the workhorses of agricultural pollination for years in Canada. They were imported from Europe almost 400 years ago and continue to be managed for honey production and pollination services. There are over 800 species of native ground and twig nesting bees in Canada. Most of these bee species live a solitary life; a minority are social and form colonies or nest in aggregations.

Native bees visit and pollinate many crops; in many cases they are better at transferring pollen than honey bees. Our native bees can be encouraged to do more to support agricultural endeavours if their needs for nesting habitat are met and if suitable sources of nectar, pollen, and water are provided. Bees come in a variety of body shapes and sizes, and even have tongues of different lengths. Native bees visit the widest range of flowers and crops of any pollinator group.

There are over 35 species of bumble bees in BC. Bombus nevadensis is our largest; and Bombus insularis is a cleptoparasitic bee (cuckoo bee), laying her eggs in other bumble bee nests. Bumble bees (Bombus spp.) form small colonies, usually underground making use of old rodent burrows or dense thatches. They are generalists, feeding on a wide range of plant types from May to September and are important pollinators of tomatoes and blueberries. Sweat bees (family Halictidae) are medium to smallsized, slender bees that commonly nest underground. Various species are solitary while others form loose colonies, nesting side-byside. Other common solitary bees include mining bees, (Andrena spp.), which nest underground and are common in the spring; leaf-cutter bees (Megachile spp.), which prefer dead trees or branches for their nest sites; and mason bees (Osmia spp.), which utilize cavities they find in stems and dead wood that they fill with mud.

BUTTERFLIES

Butterflies prefer open and sunny areas such as meadows and along woodland edges that provide bright flowers, water sources, and specific host plants for their caterpillars. Gardeners have been attracting butterflies to their gardens for some time.

To encourage butterflies place flowering plants where they have full sun and are protected from the wind. They usually look for flowers that provide a good landing platform. Butterflies need open areas (e.g., bare earth, large stones) where they can bask, and moist soil from which they wick needed minerals. Butterflies eat rotten fruit and even dung, so don't clean up all the messes in your garden! By providing a safe place to eat and nest, gardeners can also support the pollination role that butterflies play in the landscape.

British Columbia has the largest diversity of butterflies in Canada, with 187 known species. Some of the butterflies that have been found in the Okanagan Highlands ecoregion include the two-tailed swallowtail (*Papilio multicaudatus*), Baird's swallowtail (*Papilio multicaudatus*), the Monarch (*Danaus plexippus*), and california hairstreak (*Satyrium californica* Scudder).



MOTHS

Moths are most easily distinguished from butterflies by their antennae. Butterfly antennae are simple with a swelling at the end. Moth antennae differ from simple to featherlike, but never have a swelling at the tip. Butterfly bodies are not very hairy, while moth bodies are quite hairy and stouter. In addition, butterflies typically are active during the day; moths at night. They are attracted to flowers that are strongly sweet smelling, open in late afternoon or night, and are typically white or pale coloured.

BEETLES

There are more than 9000 species of beetles in Canada and many of them can be found easily by looking inside flower heads. Gardeners have vet to intentionally draw beetles to their gardens, possibly because beetle number of humming bird species watching isn't as inspiring as butterfly or bird watching. Yet beetles do play a role in pollination. Some have a bad reputation because they can leave a mess behind, damaging plant parts as they eat pollen. Beetle pollinated plants tend to be large, strong scented flowers and have the anthers and stigma exposed. Beetles are known to pollinate magnolia, American pawpaw, and yellow pond lilies.

FLIES

It may be hard to imagine why one would want to attract flies to the garden. However, flies are one of the most diverse group of pollinators. They include colouful flower flies and hover flies (Syrphidae), active bee flies (Bombyliidae), and tiny midges that visit many plant species. Like bees, flies are hairy and can easily transport pollen from flower

to flower. Flies primarily pollinate small flowers that bloom under shade and in seasonally moist habitats, but are also economically important as pollinators for a range of annual and bulbous ornamental flowers. Plants pollinated by flies include the American pawpaw (Asimina triloba), skunk cabbage (Symplocarpus foetidus), goldenrod (Solidago spp.), and members of the carrot family (*Daucus* spp.).

BIRDS

Hummingbirds are the primary birds that play a role in pollination in North America. Their long beaks and tongues draw nectar from tubular flowers. Pollen is carried on both their beaks and feathers. Regions closer to the tropics, with warmer climates, boast the largest and the greatest number of native plants to support their need for food. A number of hummingbirds spend the summer in British Columbia.

Hummingbirds can see the colour red; bees cannot. Many tropical flowers grown as annuals, along with native woodland edge plants, attract hummingbirds.

BATS

Though bat species in Canada are not pollinators, bats in the Southwestern United States and Mexico are important pollinators of agave and cactus. The head shape and long tongues of nectar bats allows them to delve into flower blossoms and extract both pollen and nectar; pollen covers their hairy bodies and is transfer as they move from plant to plant.

SPECIES AT RISK

Species at Risk (SAR) are ones whose survival is endangered, threatened, or of special concern. Some pollinator species such as the Karner Blue butterfly have already been extirpated from some regions in Canada. The mormon metalmark (Apodemia mormo) butterfly, once more commonly found in the Okanagan Highlands ecoregiona, is provincially red-listed in BC. Snow buckwheat (Eriogonum niveum) and rabbitbush (Ericameria nauseosa) can be planted as host plants, and to provide habitat and nectar sources for this, and other, butterfly species. Other species that were once common have become rare, such as the Western bumble bee (Bombus occidentalis). Because habitat loss is one of the largest threats facing many pollinators, the very best thing you can do is plant for them.

SAR Profile - Western bumble bee

- The Western bumble bee (Bombus occidentalis) used to be one of the most common bumble bees in Western Canada and parts of Western USA.
- The southern subspecies has become rare since the 1990s, possibly due to pathogens that transfered from managed bumble bees to wild populations, and habitat loss.
- It was designated as 'Threatened' in 2014 but currently has no status under the Species at Risk Act.
- Recently, there are signs that some populations of the Western bumble bee may be recovering in the US.

PLANT TRAITS



WHICH FLOWERS DO THE POLLINATORS PREFER?

NOT ALL POLLINATORS ARE found in each province, and some are more important in different parts of Canada. Use this page as a resource to understand the plants and pollinators where you live.

Plants can be grouped together based on the similar characteristics of their flowers. These floral characteristics can be useful to predict the type of pollination method or animal that is most effective for that group of plants. This association between floral characteristics and pollination method is called a pollination syndrome.

The interactions of animal pollinators and plants have influenced the evolution of both groups of organisms. A mutualistic relationship between the pollinator and the plant species helps the pollinator find necessary pollen and nectar sources and helps the plant reproduce by ensuring that pollen is carried from one flower to another.

Dlant	Pollinator								
Plant Trait	Bees	Beetles	Birds						
Colour	Bright white, yellow, blue, or UV	Dull white, yellow or green	Scarlet, blue orange, red or white						
Nectar Guides	Present	Absent	Absent						
Odour	Fresh, mild, pleasant	None to strongly fruity or fetid	None						
Nectar	Usually present	Sometimes present; not hidden	Ample; deeply hidden						
Pollen	Limited; often sticky and scented	Ample	Modest						
Flower Shape	Shallow; have landing platform; tubular	Large bowl-like	Large funnel like						

This chart and more information on pollinator syndromes can be found at:



AND THE POLLINATORS THEY ATTRACT

Pollinator

Plant Trait	Butterflies	Flies	Moths	Wind
Colour	Bright, including red and purple	Pale and dull to dark brown or purple; flecked with translucent patches	Pale and dull red, blue, purple, pink or white	Dull green, brown, or colourless; petals absent or reduced
Nectar Guides	Present	Present Absent A		Absent
Odour	Faint but fresh	Putrid	Strong sweet; emitted at night	None
Nectar	Ample; deeply hidden	Usually absent	Ample; deeply hidden	None
Pollen	Limited	Modest in amount	Limited	Abundant; small, smooth, and not sticky
Flower Shape	Narrow tube with spur; wide landing pad	Shallow; funnel like or complex and trap-like	Regular; tubular without a lip	Regular; small and stigmas exerted

http://www.fs.fed.us/wildflowers/pollinators/syndromes.shtml

DEVELOPING LANDSCAPE PLANTINGS THAT PROVIDE POLLINATOR HABITAT

WHETHER YOU ARE A FARMER of many hectares, land manager of a large tract of land, or a gardener with a small lot, you can increase the number of pollinators in your area by making conscious choices to include plants that provide essential habitat for bees, butterflies, moths, beetles, hummingbirds, and other pollinators.

FOOD:

Flowers provide nectar (high in sugar and necessary amino acids) and pollen (high in protein) to pollinators. Fermenting fallen fruits also provide food for bees, beetles, and butterflies. Specific plants, known as host plants, are eaten by the larvae of pollinators such as butterflies.

- Plant in groups to increase pollination efficiency. If a pollinator can visit the same type of flower over and over, it doesn't have to relearn how to enter the flower and can transfer pollen to the same species, instead of squandering the pollen on unreceptive flowers.
- Plant with bloom season in mind, providing food from early spring to late fall. (see Bloom Periods pp.16-19)
- Plant a diversity of plants to support a variety of pollinators. Flowers of different colour, fragrance, and season of bloom on plants of different heights will attract different pollinator species and provide pollen and nectar throughout the seasons.
- Many herbs and annuals, although not native, are very good for pollinators. Mint, oregano, garlic, chives, parsley and lavender are

just a few herbs that can be planted. Old fashioned zinnias, cosmos, and single sunflowers support bees and butterflies. Non-native crops, herbs, and ornamental flowers should only be planted in gardens.

- Recognize weeds that might be a good source of food. For example, dandelions provide nectar in the early spring before other flowers open.
- Learn and utilize Integrated Pest Management (IPM) practices to address pest concerns. Minimize or eliminate the use of pesticides.

SHELTER:

Pollinators need protection from severe weather and from predators as well as sites for nesting and roosting.

- Incorporate different canopy layers in the landscape by planting trees, shrubs, and different-sized perennial plants.
- Leave dead snags for nesting sites of bees, and other dead plants and leaf litter for shelter.
- Avoid applying thick layers of mulch that are hard to dig through.
- Build bee boxes to encourage solitary, non-aggressive bees to nest on your property.
- Ground nesting bees are also attracted to lawns and short grass areas, especially if there is a south facing slope.
- Leave some areas of soil uncovered to provide ground nesting insects easy access to underground tunnels.
- Group plantings so that pollinators can move safely through the landscape protected from predators.
- Include plants that are needed

by butterflies during their larval development.

WATER:

Some pollinators use and benefit from having a clean, fresh water source.

- Most pollinators receive their water needs through their food or by other means (eg. butterflies wick their nutrients from muddied waters, or fermenting fruit) making clean water a non-essential component.
- If you do include a water source, ensure that the source has a shallow or sloping side so the pollinators can easily approach the water without drowning.

Your current landscape probably includes many of these elements. Observe wildlife activity in your farm fields, woodlands, and gardens to determine what actions you can take to encourage other pollinators to feed and nest. Evaluate the placement of individual plants and use your knowledge of specific pollinator needs to guide your choice and placement of additional plants and other habitat elements. Minor changes by many individuals can positively impact the pollinator populations in your area. Watch for - and enjoy - the changes in your landscape!

• CAUTION LAND MANAGERS: Remember that many insecticides are toxic to pollinators. Extreme caution is warranted if you choose to use any insecticide. Strategically apply insecticides only for problematic target species.



Farmers have many opportunities to incorporate pollinator-friendly land management practices on their land which will benefit the farmer in achieving his or her production goals.

Many tree fruit, berry, and vegetable crops are grown in British Columbia, and they will benefit from strong native bee populations that boost pollination efficiency. Incorporate different plants throughout the farm that provide food for native populations when targeted crops are not in flower.


• Minimize the use of insecticides to reduce the impact on native pollinators. Spray when bees aren't active (after dark or just before dawn) and choose targeted ingredients.

- Use of Integrated Pest
 Management (IPM) strategies
 is highly recommended. Use
 insecticides that cause the least
 harm to non-target organisms and
 only use when pests reach economic
 thresholds.
- Use herbicides only when essential to get a viable crop. Some weeds can provide needed food for pollinators.
- Till as little as possible to protect ground nesting pollinators.
- Whenever possible, create permanently untilled areas for ground nesting bees (eg. such as along internal farm laneways).
- Choose a variety of native plants to act as windbreaks, riparian buffers, and field borders throughout the farm.

- Plant unused areas of the farm with temporary cover crops that can provide food or with a variety of trees, shrubs, and flowers that provide both food and shelter for pollinators.
- Check with local not-for-profit organizations, or government agencies to see what technical support might be available to assist you in your effort to provide nectar, pollen, and larval food sources for pollinators on your farm.



PUBLIC LANDS



Public lands are maintained for specific reasons ranging from high impact recreation to conservation. In British Columbia, forests have been cut to allow for roads, energy infrastructure, buildings, open lawn areas, boat ramps, and vistas. These other lands can provide benefits to pollinator when managed correctly. Pollinators are encouraged by timed mowing, opening tree canopies, and planting of native flowers. Less disturbed natural areas can be augmented with plantings of native plant species. Existing plantings around buildings and parking areas should be evaluated to determine if pollinator-friendly plants can be substituted or added to attract and support pollinators. Public land managers have a unique opportunity to use their plantings as an education tool to help others

understand the importance of pollinators in the environment through signs, brochures, and public programs.

In an effort to increase populations of pollinators the land manager can:

- Inventory and become knowledgeable about local pollinators.
- Provide connectivity between vegetation areas by creating corridors of perennials, shrubs, and trees that provide pollinators shelter and food as they move through the landscape.
- Maintain a minimum of lawn areas that support recreational needs.
- Restrict the use of insecticides and herbicides.
- Maintain natural meadows and openings that provide habitats for sun-loving wildflowers and grasses.
- Remove invasive species.

HOME LANDSCAPES



Gardeners have a wide array of plants to use in their gardens.

Native plants, plants introduced from years of plant exploration from around the world, and plants developed by professional and amateur breeders can be found in garden centres, in catalogs, and on web-sites. Use your knowledge of pollinator needs and the plant list in this document to guide your choices.

- Choose a variety of plants that will provide nectar and pollen throughout the growing season.
- Resist the urge to have a totally manicured lawn and garden. Leave bare ground for ground nesting bees. Leave areas of dead wood and leaf litter for other insects.
- Find local resources to help you in your efforts. Contact your local native plant/botany study group or conservation groups. Visit your regional botanic gardens and arboreta.

The scale of your plantings will vary but it is important to remember that you are trying to provide connectivity to the landscape adjacent to your property. Don't just look within your property boundaries. If your neighbour's property provides an essential element which can be utilized by pollinators visiting your land, you may be able to devote more space to habitat elements that are missing nearby.

It is best to use native plants which have evolved to support the needs of specific native pollinators. Some pollinators, however, are generalists and visit many different plants, both native and non-native. Be sure that any non-native plants you choose to use are not invasive. Remember that specialized cultivars sometimes aren't used by pollinators. Flowers that have been drastically altered, such as cultivars with double petals or completely different colour than the wild species, often prevent pollinators from finding and feeding on the flowers. In addition, some cultivars don't contain the same nectar and pollen resources that attract pollinators to the wild types.

• CAUTION: Take time to evaluate the source of your plant material. You want to ensure you get plants that are healthy and correctly identified. Your local native plant nursery can help you make informed decisions when searching for plants.







The following chart lists plants that attract pollinators. It is not exhaustive, but provides guidance on where to start. Annuals, herbs, weeds, and cover crops provide food and shelter for pollinators, too.

Botanical Name	Common Name	Height	Flower Colour	Flower Season	Sun	Soil	Pollinators	Also a host		
Trees and Shrubs										
Acer glabrum var. Douglasii	Douglas Maple	1-10m	yellow-green	April-May	sun to partial shade	dry to moist	bees			
Amelanchier alnifolia	Saskatoon	1-5m	white	April	sun to partial shade	moist to dry	bees, flies	Х		
Arctostaphylos uva-ursi	Kinnikinnick	0.05- 0.15m	pale pink	March-May	sun to partial shade	dry	bees, butterflies	Х		
Ceanothus sanguineus	Red-stem Ceanothus	1-3m	white	May-June	partial shade	moist to dry	bees			
Ceanothus velutinus	Snowbrush Ceanothus	0.5-2m	white	March-April	sun to partial shade	dry to moist	bees			
Cornus sericea	Red-Osier Dogwood	2-4m	greenish- white	March-April	sun to partial shade	moist, well drained	butterflies	Х		
Crataegus douglasii	Black Hawthorn	1-8m	white	May-June	sun to partial shade	dry to moist	butterflies	Х		
Dasiphora fruticosa	Shrubby Cinquefoil	1.3m	pale to bright yellow	April- September	sun	dry to moist	bees, flies			
Elaeagnus commutata	Silverberry or Wolf- willow	up to 3m	silvery yellow	May-June sun dry to moist		bees				
Ericameria nauseosa	Rabbitbrush	1.0m	yellow	August- September	sun	dry, well drained	bees, butterflies, flies			
Holodiscus discolor	Oceanspray	1-4m	cream-white	June-July	sun to partial shade	dry to moist	bees, butterflies	Х		
Mahonia aquifolium	Tall Oregon-grape	0.5-2.5m	yellow	March-April	sun to partial shade	dry to moist	bees, butterflies			
Penstemon fruticosus	Shrubby Penstemon	0.15- 0.40m	blue-lavender	April-May	sun	dry to moist	bees, butterflies, flies, hummingbirds			
Philadelphus lewisii	Mock-orange	1-3m	creamy white	May-June	sun	dry to moist	bees, butterflies			
Prunus virginiana	Chokecherry	6-10m	cream-white	March-May	sun to partial shade	dry to moist, well drained	bees, butterflies, moths	Х		
Purshia tridentata	Antelopebrush	up to 2m	yellow	April-May	sun	dry	bees, butterflies, flies	Х		
Rhus glabra	Smooth Sumac	up to 3m	yellowish	March-April	sun	dry, well drained	bees			
Ribes cereum	Wax Currant	0.5-1.5m	pale pink	Feb-March	sun to partial shade	dry to moist, well drained	bees, flies	Х		
Rosa nutkana	Nootka Rose	1-3m	pink	May-June	sun, partial shade to shade	dry to moist	bees, butterflies	Х		
Rosa woodsii	Wood's Rose	2m	deep pink	May	sun, partial shade to shade	dry to moist	bees			







Botanical Name	Common Name	Height	Flower Colour	Flower Season	Sun	Soil	Pollinators	Also a host
Salix glauca	Grey-leaved Willow	up to 3m	greenish yellow	May-June	ne sun to partial wet to moist be		bees	
Salix scouleriana	Scouler's Willow	up to 10m	greenish	March-April	sun to partial shade	moist, well drained	bees	Х
Salix sitchensis	Sitka Willow	1-8m	greenish	March-April	sun to partial shade	moist to wet	bees	
Sambucus cerulea	Blue Elderberry	2-2.5m	white	March-April	sun	moist to dry	bees	
Shepherdia canadensis	Buffaloberry	1-2m	yellowish	March-May	partial to full shade	dry, well drained	bees	
Sorbus scopulina	Western Mountain- ash	1-5m	white	March-May	sun to partial shade	moist	bees	
Symphoricarpos albus	Common Snowberry	0.5-3m	pale pink- white	March-May	sun to partial shade	dry to moist	bees, butterflies	Х
Symphoricarpos occindentalis	Western Snowberry	0.3-1m	pale pink- white	March-May	sun to partial shade	dry to moist	bees, butterflies	Х
Tetradymia canescens	Grey Horsebrush	up to 0.8m	creamy to bright yellow	late July- September	sun	dry	bees, butterflies, flies	
			Foi	rbs				
Achillea millefolium	Common Yarrow	0.75m	white-pink	April-July	sun	dry	bees, beetles, butterflies	Х
Allium cernuum	Nodding Onion	0.3m	pink	March-May	sun	dry	bees, butterflies, hummingbirds	
Anaphalis margaritacea	Pearly Everlasting	up to 0.9m	white & yellow	June-July	sun to partial shade	dry to moist	bees, butterflies	
Antennaria dimorpha	Sagebrush Pussytoes	0.1m	grey-white	February- March	sun	dry	bees, butterflies	
Antennaria rosea	Rosy Pussytoes	0.1m	pale to rose pink	March-April	sun	dry	bees, butterflies	
Arabis holboelii	Hoelboel's Rockcress	0.3m	white-pink	March-May	sun	dry	bees, butterflies	X
Aquilegia formosa	Sitka or Western Columbine	up to 0.5m	orange-red sepals; yellow inner petals	March-April	sun to partial shade	normal to moist	bees, butterflies, hummingbirds	
Asclepias speciosa	Showy Milkweed	up to 1m	pinkish- purple	May-June	sun	dry	butterflies, hummingbirds	Х
Astragalus lentiginosus	Freckled Milk-vetch	0.1-0.4m	pale yellow	May-June	sun	dry	bees, butterflies	
Astragalus miser	Timber Milk-vetch	0.1-0.4m	whitish purple	April-June	sun	dry to moist	bees, butterflies	Х
Astragalus purshii	Woollypod Milk-vetch	0.05-0.1m	purple	May-June	sun	dry	bees, butterflies	
Balsamorhiza sagittata	Arrow-leaved Balsamroot	0.4-1.2m	yellow	March-April	sun to partial shade	dry	bees, flies	

OKANAGAN HIGHLANDS CONTINUED ON PAGE 18 17

PLANTS THAT ATTRACT POLLINATORS IN THE OKANAGAN HIGHLANDS

Botanical Name	Common Name	Height	Flower Colour	Flower Season	Sun	Soil	Pollinators	Also a host
Calochortus macrocarpus	Sagebrush Mariposa Lily	0.2-0.5m	pale pink	May-June	sun	dry	dry bees, flies	
Campanula rotundifolia	Common Harebell	0.1-0.8m	purple	June- September	sun to partial shade	dry to moist	bees, hummingbirds	
Castilleja miniata	Common Red Paintbrush	0.8m	red	April-May	sun to partial shade	dry	bees	
Chamaenerion angustifolium	Fireweed	1-3m	purlish-pink	June-August	sun	dry to moist	bees, hummingbirds	
Cirsium undulatum	Wavy-leaved Thistle	1-2m	pale lilac-pink	May-July	sun	dry to moist	Important nectar source for a variety of butterflies and beetles	Х
Crepis atribarba	Slender Hawksbeard	0.15-0.7m	yellow	May-July	sun	dry	bees, beetles, butterflies, flies	
Cryptantha torreyana	Torrey's Cat's-eye	0.1-0.4m	white	April-June	sun	dry to moist	bees	
Delphinium nuttallianum	Upland or Nuttal's Larkspur	0.4m	deep blue	March-April	sun	dry	bees, hummingbirds	
Erigeron corymbosus	Long-leaved Fleabane	0.1-0.5m	white and pink June-August sun dry		dry	butterflies	Х	
Erigeron filifolius	Three-leaved Fleabane	0.1-0.5m	pale purple	August- September	sun	dry	bees, beetles, butterflies, flies	
Erigeron pumilus	Shaggy Daisy	0.1-0.3m	white	March-May	sun	dry	flies, bees	
Erigeron speciosus	Showy Fleabane	0.4-0.8m	pale purple	August- September	sun to partial shade	dry to moist	bees, butterflies, flies	
Erigeron subtrinervis	Three-nerved Daisy	0.3-0.6m	pale purple	June-July	sun	dry	bees, butterflies, flies	
Eriogonum heracleoides	Parsnip-flowered Buckwheat	0.4m	orange-pink	April-June	sun	dry, well drained	bees, beetles, butterflies	Х
Eriogonum niveum	Snow Buckwheat	0.3m	white to pinkish	August- September	sun	dry	bees, butterflies	Х
Fritillaria affinis	Chocolate Lily	0.8m	dark brown	March-May	light to deep shade	dry to moist	bees, other insects	
Fritillaria pudica	Yellow Bells	0.02-0.1m	dark yellow	March-April	sun	dry	bees, other insects	
Gaillardia aristata	Blanketflower	0.2-0.7m	yellow to orange	May-October	sun	dry	bees, beetle (soft- winged flower beetle Listrus senilis), butterflies	
Geum macrophyllum	Large-leaved Avens	0.3-1m	yellow	May-June	sun to partial shade	moist	bees, other insects	
Geum triflorum	Old Man's Whiskers	0.2-0.4m	pink-pale lavender	March-April	sun to partial shade	dry	bees, other insects	
Grindelia squarrosa var. quasiperennis	Curly-cup Gumweed	up to 1m	yellow	July- September	sun	dry	bees, flies	
Heterotheca villosa	Golden-aster	0.1-0.5m	yellow	July-October	sun	dry	bees, other pollinators	



Botanical Name	Common Name	Height	Flower Colour	Flower Season	Sun	Soil	Pollinators	Also a host
Heuchera cylindrica	Round-leaf Alumroot or Yellow Coralbells	0.3-0.5m	white-cream	May-July	sun to partial shade	dry	Nectar source for hummingbirds and pollinator insects	
Ipomopsis aggregata	Scarlet Gilia	0.2-1m	red-orange	May-June	sun	dry	Nectar source for butterflies and hummingbirds	
Lewisia rediviva	Bitterroot or Rock Rose	0.01- 0.03m	white to deep rose	May	sun	dry	bees, beetles	
Lithophragma glabrum	Smooth Fringecup	0.05- 0.25m	pinkish- purple	March-April	sun	moist to dry	bees, flies	
Lithophragma parviflorum	Small-flowered Woodland Star	0.10- 0.30m	light pink	March-April	sun	moist to dry	bees, flies	
Lomatium ambiguum	Wyeth Biscuitroot	0.10- 0.80m	yellow or white	May-June	sun	dry	bees, flies	
Lomatium macrocarpum	Large-fruited Desert Parsley	1) 17-511m nurniish- March-May siin dry		bees, beetles, butterflies, flies				
Lupinus sericeus	Silky Lupine	0.3-0.6m	deep blue- dark lavendar			bees, butterflies, hummingbirds	Х	
Mentzelia laevicaulis	Blazing-star	0.3-1m	yellow	low June- September sun dry		bees, butterflies, moths		
Mertensia longiflora	Long-flowered Bluebell	0.05- 0.25m	blue	Mar-May	sun to partial shade	dry to moist	bees	
Opuntia fragilis	Brittle Prickly-pear Cactus	0.05-0.2m	orange-tinged yellow	May-July	sun	dry	bees, other insects	
Opuntia polyacantha	Many-spined Prickly- pear Cactus	0.05-0.2m	orange-tinged yellow	May-July	sun	dry	bees, other insects	
Penstemon confertus	Yellow Penstemon	0.5m	cream- coloured	April-June	sun	dry to moist	bees, butterflies, flies, hummingbirds	
Penstemon procerus	Little Penstemon	up to 0.25m	deep blue lavender	June-August	sun	dry	bees, butterflies, flies, hummingbirds	
Penstemon richardsonii	Richardson's Penstemon	up to 0.75m	bright pink	July- September	sun	dry to moist	bees, butterflies, flies, hummingbirds	
Penstemon pruinosus	Chelan Penstemon	up to 0.3m	blue-purple	May-June	sun to partial shade	dry	bees, buttferflies, flies, hummingbirds	
Phacelia hastata	Silver-leaf Phacelia	up to 0.5m	white	April-May	sun	dry to moist	bees	
Phacelia linearis	Three-leaved Phacelia	0.10- 0.50m	lavender-blue	March-May	sun	dry to moist	bees, beetles, flies	
Phlox diffusa	Spreading Phlox	0.05-0.1m	white, lavender, or deep pink	April-May	sun to partial sun	moist to dry	bees	
Phlox longifolia	Long-leafed Phlox	0.1-0.4m	white, lavender, or deep pink	April-May	sun	dry	bees	

OKANAGAN HIGHLANDS CONTINUED ON PAGE 20 19





Botanical Name	Common Name	Height	Flower Colour	Flower Season	Sun	Soil	Pollinators	Also a host
Sedum lanceolatum	Lance-leaved Stonecrop	0.05- 0.25m	yellow	late June-July	sun	dry	bees, other insects	
Solidago canadensis	Canada Goldenrod	0.3-1.65m	gold	August- October	sun	dry to moist	bees, other insects	
Sphaeralcea munroana	Munro's globe- Mallow	up to 0.8m	apricot-pink to reddish	May-August	sun	dry	bees, butterflies	Х
Symphyotrichum ciliolatum	Lindley's Aster	0.25-1.0m	pale blue	August- September	sun	dry to moist	bees, butterflies	Х
Symphyotrichum ericoides	Tufted White Prairie Aster	1m	white	August- October	sun	dry	bees, butterflies	Х
Symphyotrichum foliaceum	Leafy Aster	0.3-0.4m	pale lavender	August- October	sun to partial shade	dry to moist	bees, butterflies	Х
Urtica dioica spp. Gracilis	Native Stinging Nettle	1-3m	whiteish	July-August	sun to partial shade	moist to wet	bees, butterflies	Х
Viola adunca	Sand Violet	0.02-0.1m	violet	April-June	sun to partial shade	dry to moist	bees, butterflies	Х
			Vir	ies				
Clematis ligusticifolium	Western White Clematis	6-20m	white	May-June	sun to partial shade	dry to moist	bees, flies	
		Shelt	er Plants (mainly gra	sses)			
Aristida purpurea var. Iongiseta	Red Three-awn	0.2-0.5m			sun	dry		Х
Bouteloua gracilis	Blue Grama	0.2-0.4m			sun	dry		Х
Elymus cinereus	Giant Wildrye	1-3m			sun	dry, well- drained		Х
Festuca campestris	Rough Fescue	0.3-0.9m			sun to partial shade	dry to moist, well-drained		Х
Festuca idahoensis	Idaho Fescue	0.3-0.9m			sun to partial shade	dry to moist, well-drained		Х
Hesperostipa comata	Needle-and-Thread Grass	0.2-0.5m			sun	dry		X
Koeleria macrantha	Junegrass	0.2-0.5m			sun	dry, well- drained		Х
Pseudoregneria spicata	Bluebunch Wheatgrass	up to 1m			sun	dry, well- drained	Nectar source for Skipper & Satyr butterlies	Х



NOTES



HABITAT HINTS

FOR THE OKANAGAN HIGHLANDS

	BEE-POLLINATED GARDEN FLOWERS AND CROPS										
	Bumble	Digger	Lg Carpenter	Sm Carpenter	Squash/ Gourd	Leafcutter	Mason	Sweat	Plasterer	Yellow- faced	Andrenid
FLOWERS											
Catalpa			Х								
Catnip	Х	Х					Х				
Clover		Х									х
Columbine	х										
Cow parsley										Х	
Goldenrod	х	Х				Х		Х			
Impatiens	х										
Irises	х		Х								
Lavender	х	Х	Х			Х					
Milkwort								Х			
Penstemon	Х	Х					х				
Phacelia	Х	Х		х		х	Х	Х	х		х
Potentilla										х	
Rose	Х		х				Х	Х		х	
Salvia	Х	Х	х			х	Х				
Saxifrages								Х		Х	
Sorrel				Х							
Sunflowers	х	Х	х	х		х		Х	х		х
Violet								Х			х
Wild Mustard		Х							х		
Willow catkins									х		х
					CROPS						
Apple							Х				
Blueberry	х	Х									Х
Cherry							Х				Х
Gooseberry	х										Х
Legumes	х	Х				х		Х			
Water melon	Х							Х			
Squash/ Pumpkins/ Gourds			Х		Х						
Tomatoes	х	Х	Х					Х			
Thyme	Х	Х					Х	Х		Х	



HABITAT AND NESTING REQUIREMENTS:

Honey Bees:

Honey bees are colonial cavity nesters. Occasionally in the spring and summer you might encounter a swarm of honey bees on the move to a new home. In Canada, the majority of honey bees are managed by beekeepers in hives. Beekeepers with commercial operations can have bee yards with tens to hundreds of hives commonly in agricultural, rural and some natural habitats. In urban and garden settings, it is common to see a single or a handful of honey bee hives — usually wooden boxes painted white or other light colours. Give honey bees space and don't approach their hive. Even beekeepers minimize the amount of time they spend working bees. Honey bees have different feeding needs than native bees. Their colony can last multiple years and they feed on flowers from the beginning of spring bloom to the fall. Honey bees visit crops when they are in bloom and forage on a diversity of wildflowers as well. Honey bees also need plants that produce a large amount of nectar to make honey. Clovers, lavenders, mints, and sages are great nectar sources. Honey bees also like to feed off of the pollen of trees and shrubs such as maples, willows, and roses. Fields of goldenrod are an excellent pollen source.

Bumble Bees:

Bumble bees nest in cavities such as abandoned mouse nests, other rodent burrows, upside down flower pots, under boards, and other human-made cavities. Colonies are founded by a queen in the spring. The number of workers in a colony can grow to upward of 400 at the peak of summer bloom. Bumble bee colonies die out in the fall after producing new queens. New queens mate and then overwinter, hiding underground, in cracks, or small crevices. Bumble bees are usually active during the morning hours and forage at colder temperatures than honey bees, even flying in light rain.

Large carpenter bees:

Large carpenter bees chew nests into dead wood, poplar, cottonwood or willow trunks and limbs. The also make nests in structural timbers including redwood and cedar. Depending on the species, there may be one or two brood cycles per year. These bees can be active all day even in the hottest and coolest weather.

Digger bees:

Digger bees can be found nesting in sandy, compacted soils, and along stream banksides. These bees are usually active in the morning hours, but can be seen at other times of the day as well. To attract these bees have some areas of exposed soil in your garden and avoid applying thick layers of mulch that are hard to dig through.

Small carpenter bees:

Small carpenter bees chew into pithy stems, including roses and blackberry canes, where they make their nests. These bees are more active in the morning but can be found at other times.

Squash and Gourd bees:

Squash and gourd bees prefer to nest in sandy soil but also may nest in gardens (where pumpkins, squash and gourds are grown). These bees are early risers and can be found in pumpkin patches before dawn. Males often sleep in wilted squash flowers.

Leaf-cutting bees:

Leaf-cutting bees nest in pre-existing circular tunnels of various diameters in dead wood created by emerging beetles. Some also nest in the ground. Leafcutter bees line and cap their nests with leaves or flower petals. These bees can be seen foraging throughout the day even in very hot weather.

Mason bees:

Mason bees use pre-existing tunnels of various diameters in dead wood made by emerging beetles, or human-made nesting substrates such as drilled wood blocks or cardboard tubes. These bees get their name from the fact that they cap their nests with mud. Mason bees are generally more active in the morning hours.

Sweat bees:

Sweat bees need bare ground in sunny areas not covered by vegetation for nesting. Some will nest in small pre-existing holes, much like leaf-cutting or mason bees. Like most bees, sweat bees forage for pollen earlier in the morning and then for nectar later in the day. To help these bees nest, keep some parts of your garden exposed and avoid applying thick layers of mulch that are hard to dig through.

Plasterer or cellophane bees:

Plasterer or cellophane bees get their name from the unique, clear waterproof lining they make around their nest. Similar to sweat bees they prefer bare ground, stream banks or slopes. These bees can be active in the morning or later in the day.

Yellow-faced bees:

Yellow-faced bees are tiny, hairless bees that make their nesting by chewing into small dead stems. These bees are more active during morning hours.

Mining bees:

Mining bees prefer sunny, bare ground, and sand soil. They are also known to nest under leaf litter or in the soil along banksides and cliffs. Mining bees are active in the spring and most commonly seen on flowers during the morning when pollen and nectar resources are abundant.

A BASIC CHECKLIST

S.H.A.R.E. - SIMPLY HAVE AREAS RESERVED FOR THE ENVIRONMENT.

- Planting for pollinators is the first step. Put your pollinator habitat on the S.H.A.R.E. map and connect to pollinator conservation efforts across North America. Visit pollinator.org/SHARE
- Farmers can also certify their habitat with Bee-Friendly Farming. Visit pollinator.org/bff

BECOME FAMILIAR WITH POLLINATORS IN YOUR LANDSCAPE.

- Watch for activity throughout the day and the seasons.
- Keep a simple notebook of when and what comes to your garden.
- Take part in citizen science monitoring and get involved in local programs.
- Consult a local field guide or web site when you are ready to learn more details.

ADD NATIVE PLANTS TO ATTRACT MORE NATIVE POLLINATORS.

- X List the plants you currently have in your landscape.
- Determine when you need additional flowers to provide nectar and pollen throughout the growing season.
- Add plants that provide additional seasons of bloom, create variable heights for shelter, and attract the types of pollinators you want.
- M Don't forget to include host plants that provide food and shelter for larval development.
- **%** Contact your local native plant society or extension agent for more help.

USE POLLINATOR FRIENDLY LANDSCAPE PRACTICES TO SUPPORT THE POLLINATORS YOU ATTRACT.

- We Use Integrated Pest Management (IPM) practices to address pest concerns.
- Tolerate a little mess leave dead snags and leaf litter, keep areas bare for ground nesting insects, and leave some weeds that provide food for pollinators.

NOTICE THE CHANGES THAT YOU HAVE HELPED TO CREATE!





Many books, websites, and people were consulted to gather information for this guide. Use this list as a starting point to learn more about pollinators and plants in your area.

ECOREGION PROFILE

Environment Canada Ecozones Program - Okanagan Highlands http://www.ecozones.ca/english/region/211.html

Government of BC, Ministry of Environment

https://www2.gov.bc.ca/assets/gov/environment/plants-animals-and-ecosystems/ecosystems/broad-ecosystem/an_introduction_to_the_ecoregions_of_british_columbia.pdf

POLLINATION/POLLINATORS

Pollinator Partnership www.pollinator.org

North American Pollinator Protection Campaign www.nappc.org

Pollination Canada www.pollinationcanada.ca

Seeds of Diversity www.seeds.ca

Canadian Biodiversity Information Facility: Butterflies of Canada www.cbif.gc.ca/eng/species-bank/butterflies-of-canada/?id=1370403265518

North American Butterfly Association www.naba.org

Canadian Honey Council

www.honeycouncil.ca

Buchmann, S.L. and G.P. Nabhan. 1997. The Forgotten Pollinators Island Press: Washington, DC.

Committee on the Status of Pollinators in North America. 2007. Status of Pollinators in North America The National Academies Press: Washington, DC.

NATIVE PLANTS

Native Plant Society of British Columbia www.npsbc.ca

E Flora BC www.eflora.bc.ca/

Royal BC Museum Native Plant Garden www.royalbcmuseum.bc.ca

Ministry of Environment British Columbia www.env.gov.bc.ca/

Cultivating the Wild -Eva Durance

Border Free Bees (Okanagan)

Okanagan Xeriscape Association

Master Gardeners BC

FEEDBACK

We need your help to create better guides for other parts of North America. Please e-mail your input to feedback@pollinator.org.

- **%** How will you use this guide?
- **%** Do you find the directions clear? If not, please tell us what is unclear.
- Is there any information you feel is missing from the guide?
- **%** Any other comments?

THANK YOU
FOR TAKING
THE TIME TO HELP!



RESEARCH AND WRITING: VICTORIA WOJCIK
LORA MORANDIN, JENNIFER LOTZ

EDITORIAL: VICTORIA WOJCIK
LORA MORANDIN, JENNIFER LOTZ

DESIGN: MARGUERITE MEYER

FUNDING:

TransCanada

CONTRIBUTORS:

Eva Durance - Author, Cultivating the Wild
Eva Antonijevic - Xeriscape Pollinator Gardener
Dennis St. John - Lepidopterist (retired)
Lincoln Best - Native bee expert
Lori Weidenhammer - Author, Victory Gardens for Bees:

A DIY Guide to Saving the Bees, Bee story teller
Stephanie Aitken - Seed & Sparrow Landscape Design

PHOTO CONTRIBUTORS:

Jim Cruce

ILLUSTRATIONS:

Carolyn Vibbert

For a copy of this brochure, or for another region, visit www.pollinatorpartnership.ca