

SELECTING
PLANTS
FOR
POLLINATORS



A REGIONAL GUIDE FOR FARMERS, LAND MANAGERS, AND GARDENERS IN THE



OZARK
BROADLEAF
FOREST

MEADOW PROVINCE

ARKANSAS

AND OKLAHOMA



# TABLE OF CONTENTS

WHY SUPPORT POLLINATORS?	4
GETTING STARTED	5
OZARK BROADLEAF FOREST	6
MEET THE POLLINATORS	8
PLANT TRAITS	10
DEVELOPING PLANTINGS	12
FARMS	13
PUBLIC LANDS	14
HOME LANDSCAPES	15
BLOOM PERIODS	16
PLANTS THAT ATTRACT POLLINATORS	18
HABITAT HINTS	20
CHECKLIST	22
RESOURCES AND FEEDBACK	23

This is one of several guides for different regions in the United States. We welcome your feedback to assist us in making the future guides useful. Please contact us at feedback@pollinator.org

### SELECTING PLANTS FOR POLLINATORS

# A REGIONAL GUIDE FOR FARMERS, LAND MANAGERS, AND GARDENERS

IN THE ECOLOGICAL REGION OF THE

OZARK BROADLEAF FOREST

MEADOW PROVINCE

INCLUDING PARTS OF

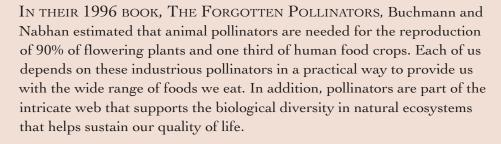
ARKANSAS

AND OKLAHOMA

A NAPPC AND POLLINATOR PARTNERSHIP™ PUBLICATION

This guide was funded by the National Fish and Wildlife Foundation, the C.S. Fund, the Plant Conservation Alliance, the U.S. Forest Service, and the Bureau of Land Management with oversight by the Pollinator Partnership<sup>TM</sup> (www.pollinator.org), in support of the North American Pollinator Protection Campaign (NAPPC–www.nappc.org).

### WHY SUPPORT POLLINATORS?



Abundant and healthy populations of pollinators can improve fruit set and quality, and increase fruit size. In farming situations this increases production per acre. In the wild, biodiversity increases and wildlife food sources increase.

Strawberries, cucumbers, blueberries, and melons are some of the crops raised in the Ozark Broadleaf Forest that rely on honey bees and native bees for pollination. Domestic honey bees pollinate approximately \$10 billion worth of crops in the U.S. each year.

Unfortunately, the numbers of both native pollinators and domesticated bee populations are declining. They are threatened by habitat loss, disease, and the excessive and inappropriate use of pesticides. The loss of commercial bees to Colony Collapse Disorder (CCD) has highlighted how severe the issues of proper hive management are to reduce stresses caused by disease, pesticide use, insufficient nutrition, and transportation practices. Currently, the pollination services that the commercial beekeeping industry provides are receiving much needed research and conservation resources. The efforts to understand the threats to commercial bees should help us understand other pollinators and their roles in the environment as well.

It is imperative that we take immediate steps to help pollinator populations thrive. The beauty of the situation is that by supporting pollinators' need for habitat, we support our own needs for food and support diversity in the natural world.

Thank you for taking time to consult this guide. By adding plants to your landscape that provide food and shelter for pollinators throughout their active seasons and by adopting pollinator friendly landscape practices, you can make a difference to both the pollinators and the people that rely on them.

Laurie Davies Adams Executive Director Pollinator Partnership

Jamie Davis Adams



THE WORLD, AND

WE MUST REMEMBER

THAT POLLINATORS

**ARE A CRITICAL** 

LINK IN OUR FOOD

SYSTEMS.

-- PAUL GROWALD,
CO-FOUNDER,
POLLINATOR PARTNERSHIP





THIS REGIONAL GUIDE IS just one in a series of plant selection tools designed to provide information on how individuals can influence pollinator populations through choices they make when they farm a plot of ground, manage large tracts of public land, or plant a garden. Each of us can have a positive impact by providing the essential habitat requirements for pollinators including food, water, shelter, and enough space to allow pollinators to raise their young.

Pollinators travel through the landscape without regard to property ownership or state boundaries. We've chosen to use R.G. Bailey's classification system to identify the geographic focus of this guide and to underscore the connections between climate and vegetation types that affect the diversity of pollinators in the environment.

Bailey's Ecoregions of the United

States, developed by the United States Forest Service, is a system created as a management tool and is used to predict responses to land management practices throughout large areas. This guide addresses pollinator-friendly land management practices in what is known as the Ozark Broadleaf Forest, Meadow Province.

This 6,400 square mile province in northern Arkansas and eastern Oklahoma includes low mountains dissected with narrow, steep valleys of plains with hills and open hills. Elevations range from 650 to 2,600 feet with local relief ranging from 100 to 1500 feet. The climate is hot continental with hot summers and cold winters. Average annual temperature ranges from 58° to 64°F. Annual rainfall ranges from 41 to 52 inches.

This province is characterized as oak-hickory forest and oak-hickorypine forest. The low elevation and submontane zone vegetation is primarily broad-leaved, cold-deciduous forest that includes oak and hickory. There are lesser areas that include evergreen needle-leaved trees. Short-leaf pine and oak occur on the shallow soils of disturbed drier areas on the south- and west-facing slopes.

Long before there were homes and farms in this area, the original, natural vegetation provided continuous cover and adjacent feeding opportunities for wildlife, including pollinators. In choosing plants, aim to create habitat for pollinators that allow adequate food shelter, and water sources. Most pollinators have very small home ranges. You can make a difference by understanding the vegetation patterns of the farm, forest, or neighbor's yard adjacent to you and by making planting choices that support the pollinators' need for food and shelter as they move through the landscape.

# UNDERSTANDING THE OZARK BROADLEAF FOREST

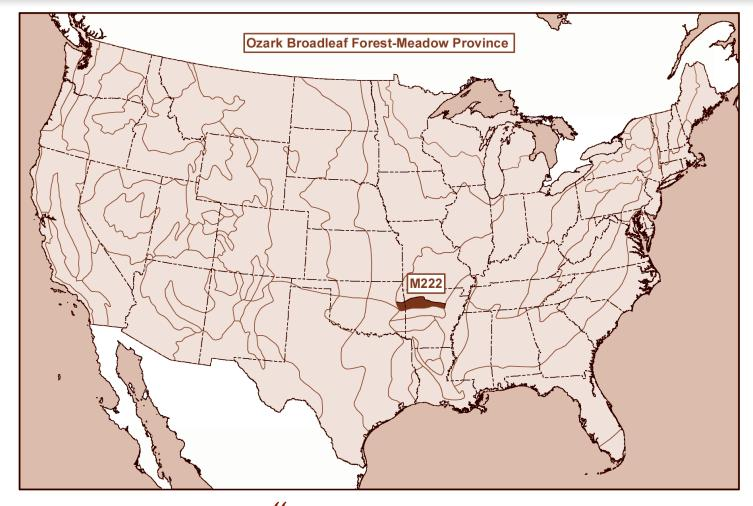


- This region is designated number M222 in the Baileys'
  Ecosystem Provinces. To see a map of the provinces go to:
  www.fs.fed.us/colorimagemap/ecoregl\_provinces.html
- Not sure about which bioregion you live or work in? Go to www.pollinator.org and click on Ecoregion Locator for help.
- % 6,400 square miles in northern Arkansas and eastern Oklahoma.
- **%** Primarily low mountains and valleys.
- **%** Elevations ranging from 650 to 2,600 feet.
- ₩ Average annual temperatures from 58°F to 64°F.
- **%** Average year-round precipitation between 41-52 inches.
- **W** USDA Hardiness Zones 6b-7a.

### **CHARACTERISTICS**

- M Dominated by oak-hickory and oak-chickory-pine forest.
- Common tree species include northern red oak, white oak, pignut hickory, mockernut hickory, shortleaf pine, and eastern red cedar.
- Significant blocks of intact habitat remain at upper elevations, but ecosystem dynamics are largely fragmented outside those blocks.





The Ozark Broadleaf Forest Meadow Province includes parts of:

Arkansas and Oklahoma ADDING NATIVE PLANTINGS IN RIPARIAN AREAS

TO IMPROVE POLLINATOR HABITAT MAKES

SENSE IN ADVANCING OUR FAMILY FARM'S

CONSERVATION AND ECONOMIC OBJECTIVES,

ENHANCING BENEFICIAL WILDLIFE AND

IMPROVING POLLINATION IN OUR ORCHARD AND

GARDEN.

--LEE MCDANIEL, FARMER AND PRESIDENT, NATIONAL ASSOCIATION OF CONSERVATION DISTRICTS

### MEET THE POLLINATORS





Viceroy butterfly.

#### Ruby-throated hummingbird.



### WHO ARE THE **POLLINATORS?**

#### BEES

Bees are well documented pollinators in the natural and agricultural systems of the Ozark Broadleaf Forest. A wide range of crops including strawberries, cucumbers, blueberries, and melons are just a few plants that benefit from bee pollinators.

Most of us are familiar with the colonies of honey bees that have been the workhorses of agricultural pollination for years in the United States. They were imported from Europe almost 400 years ago.

There are nearly 4000 species of native ground and twig nesting bees in the U.S. Some form colonies while others live and work a solitary life. Native bees currently pollinate many crops and can be encouraged to do more to support agricultural endeavors if their needs for nesting habitat are met and if suitable sources of nectar, pollen, and water are provided. Bees have tongues of varying lengths that help determine which flowers they can obtain nectar and pollen from.

The bumble bee (Bombus spp.) forms small colonies, usually underground. They are generalists, feeding on a wide range of plant material from February to November and are important pollinators of tomatoes. The sweat bee (family Halictidae) nests underground. Various species are solitary while others form loose colonies.

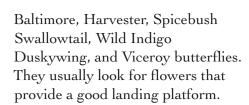
Solitary bees include carpenter bees (*Xylocopa* spp.), which nest in wood; digger, or polyester bees (Colletes spp.), which nest underground; leafcutter bees (Megachile spp.), which prefer dead trees or branches for their nest sites; and mason bees (Osmia spp.), which utilize cavities that they find in stems and dead wood. Cactus bees (Diadasia spp.) are also solitary ground nesters.

#### **BUTTERFLIES**

Gardeners have been attracting butterflies to their gardens for some time. These insects tend to be evecatching, as are the flowers that attract them. Position flowering plants where they have full sun and are protected from the wind. Also, you will need to provide open areas (e.g. bare earth, large stones) where butterflies may bask, and moist soil from which they may get needed minerals. By providing a safe place to eat and nest, gardeners can also support the pollination role that butterflies play in the landscape. It might mean accepting slight damage to the plants, known as host plants, that provide food for the larval stage of the butterfly.

A diverse group of butterflies are present in garden areas and woodland edges that provide bright flowers, water sources, and specific host plants. Numerous trees, shrubs, and herbaceous plants support butterfly populations.

Butterflies are in the Order Lepidoptera. Some of the species in the Ozark Broadleaf Forest are



Wet mud areas provide butterflies with both the moisture and minerals they need to stay healthy. Butterflies eat rotten fruit and even dung, so don't clean up all the messes in your garden!

#### **MOTHS**

Moths are most easily distinguished from butterflies by their antennae. Butterfly antennae are simple with a swelling at the end. Moth antennae differ from simple to featherlike, but never have a swelling at the tip. In addition, butterflies typically are active during the day; moths at night. Butterfly bodies are not very hairy, while moth bodies are quite hairy and more stout.

Moths, generally less colorful than butterflies, also play a role in pollination. They are attracted to flowers that are strongly sweet smelling, open in late afternoon or night, and are typically white or pale colored.

#### **BEETLES**

Over 30,000 species of beetles are found in the United States and many of them can be found on flower heads. Gardeners have yet to intentionally draw beetles to their gardens, possibly because beetle watching isn't as inspiring

as butterfly or bird watching. Yet beetles do play a role in pollination. Some have a bad reputation because they can leave a mess behind, damaging plant parts that they eat. Beetles are not as efficient as some pollinators. They wander between different species, often dropping pollen as they go.

Beetle pollinated plants tend to be large, strong scented flowers with their sexual organs exposed. They are known to pollinate Magnolia, sweetshrub (*Calycanthus*), paw paws, and yellow pond lilies.

#### **FLIES**

It may be hard to imagine why one would want to attract flies to the garden. However, like beetles, the number of fly species and the fact that flies are generalist pollinators (visit many species of plants), should encourage us all to leave those flies alone and let them do their job as pollinators.

Recent research indicates that flies primarily pollinate small flowers that bloom under shade and in seasonally moist habitats. The National Research Council's *Status of Pollinators in North America* study states that flies are economically important as pollinators for a range of annual and bulbous ornamental flowers.

Plants pollinated by the fly include the American pawpaw (*Asimina triloba*), dead horse arum (*Helicodiceros muscivorus*), skunk

cabbage (*Symplocarpus foetidus*), goldenrod (*Solidago* spp.), and members of the carrot family like Queen Anne's lace (*Daucus carota*).

#### **BIRDS**

Hummingbirds are the primary birds which play a role in pollination in North America. Their long beaks and tongues draw nectar from tubular flowers. Pollen is carried on both the beaks and feathers of different hummingbirds. The regions closer to the tropics, with warmer climates, boast the largest number of hummingbird species and the greatest number of native plants to support the bird's need for food. White-winged doves (Zenaida asiatica) are also pollinators of the saguaro cactus (Carnegeia gigantea) in the south central United States.

Bright colored tubular flowers attract hummingbirds to gardens throughout the United States. Hummingbirds can see the color red; bees cannot. Red buckeye growing in the Ozark Broadleaf Forest attracts Ruby-throated Hummingbirds.

#### **BATS**

Though bats in the Nevada–Utah Mountains Semidesert are not pollinators, bats play an important role in the pollination of agave, organ pipe and saguaro cacti. The long-nosed bats' head shape and long tongue allows it to delve into flower blossoms and extract both pollen and nectar.

### PLANT TRAITS



# WHICH FLOWERS DO THE POLLINATORS PREFER?

NOT ALL POLLINATORS ARE found in each North American province, and some are more important in different parts of the United States. Use this page as a resource to understand the plants and pollinators where you live.

Plants can be grouped together based on the similar characteristics of their flowers. These floral characteristics can be useful to predict the type of pollination method or animal that is most effective for that group of plants. This association between floral characteristics and pollination method is called a pollination syndrome.

The interactions of animal pollinators and plants have influenced the evolution of both groups of organisms. A mutualistic relationship between the pollinator and the plant species helps the pollinator find necessary pollen and nectar sources and helps the plant reproduce by ensuring that pollen is carried from one flower to another.

Plant					
Trait	Bats	Bees	Beetles		
Color	Dull white, green or purple	Bright white, yellow, blue, or UV	Dull white or green		
Nectar guides	Absent	Present	Absent		
Odor	Strong musty; emitted at night	Fresh, mild, pleasant	None to strongly fruity or fetid		
Nectar	Abundant; somewhat hidden	Usually present	Sometimes present; not hidden		
Pollen	Ample	Limited; often sticky and scented	Ample		
Flower Shape	Regular; bowl shaped – closed during day	Shallow; have landing platform; tubular	Large bowl-like, Magnolia		

This chart and more information on pollinator syndromes can be found at:



# AND THE POLLINATORS THEY ATTRACT

# **Pollinator**

Birds	Butterflies	Flies	Moths	Wind
Scarlet, orange, red or white	Bright, including red and purple	Pale and dull to dark brown or purple; flecked with translucent patches  Pale and dull red, purple, pink or white		Dull green, brown, or colorless; petals absent or reduced
Absent	Present	Absent	Absent	Absent
None	Faint but fresh	Putrid	Strong sweet; emitted at night	None
Ample; deeply hidden	Ample; deeply hidden	Usually absent	Ample; deeply hidden	None
Modest	Limited	Modest in amount	Limited	Abundant; small, smooth, and not sticky
Large funnel like; cups, strong perch support	Narrow tube with spur; wide landing pad	Shallow; funnel like or complex and trap-like	Regular; tubular without a lip	Regular; small and stigmas exerted

http://www.fs.fed.us/wildflowers/pollinators/syndromes.shtml

# DEVELOPING LAND SCAPE PLANTINGS THAT PROVIDE POLLINATOR HABITAT

WHETHER YOU ARE A FARMER of many acres, land manager of a large tract of land, or a gardener with a small lot, you can increase the number of pollinators in your area by making conscious choices to include plants that provide essential habitat for bees, butterflies, moths, beetles, hummingbirds and other pollinators.

#### FOOD:

Flowers provide nectar (high in sugar and necessary amino acids) and pollen (high in protein) to pollinators.

Fermenting fallen fruits also provide food for bees, beetles and butterflies. Specific plants, known as host plants, are eaten by the larvae of pollinators such as butterflies.

- Plant in groups to increase pollination efficiency. If a pollinator can visit the same type of flower over and over, it doesn't have to relearn how to enter the flower and can transfer pollen to the same species, instead of squandering the pollen on unreceptive flowers.
- Plant with bloom season in mind, providing food from early spring to late fall. (see Bloom Periods pp.16-17)
- Plant a diversity of plants to support a variety of pollinators. Flowers of different color, fragrance, and season of bloom on plants of different heights will attract different pollinator species and provide pollen and nectar throughout the seasons.
- Many herbs and annuals, although

not native, are very good for pollinators. Mint, oregano, garlic, chives, parsley and lavender are just a few herbs that can be planted. Old fashioned zinnias, cosmos, and single sunflowers support bees and butterflies.

- Recognize weeds that might be a good source of food. For example, dandelions provide nectar in the early spring before other flowers open. Plantain is alternate host for the Baltimore Checkerspot.
- Learn and utilize Integrated Pest Management (IPM) practices to address pest concerns. Minimize or eliminate the use of pesticides.

#### **SHELTER:**

Pollinators need protection from severe weather and from predators as well as sites for nesting and roosting.

- Incorporate different canopy layers in the landscape by planting trees, shrubs, and different-sized perennial plants.
- Leave dead snags for nesting sites of bees, and other dead plants and leaf litter for shelter.
- Build bee boxes to encourage solitary, non-aggressive bees to nest on your property.
- Leave some areas of soil uncovered to provide ground nesting insects easy access to underground tunnels.
- Group plantings so that pollinators can move safely through the landscape protected from predators.
- Include plants that are needed

by butterflies during their larval development.

#### **WATER:**

A clean, reliable source of water is essential to pollinators.

- Natural and human-made water features such as running water, pools, ponds, and small containers of water provide drinking and bathing opportunities for pollinators.
- Ensure the water sources have a shallow or sloping side so the pollinators can easily approach the water without drowning.

Your current landscape probably includes many of these elements. Observe wildlife activity in your farm fields, woodlands, and gardens to determine what actions you can take to encourage other pollinators to feed and nest. Evaluate the placement of individual plants and water sources and use your knowledge of specific pollinator needs to guide your choice and placement of additional plants and other habitat elements. Minor changes by many individuals can positively impact the pollinator populations in your area. Watch for - and enjoy - the changes in your landscape!

• CAUTION: Remember that pesticides are largely toxic to pollinators. Extreme caution is warranted if you choose to use any pesticide. Strategically apply pesticides only for problematic target species.



**FARMS** 

Strawberries, cucumbers, blueberries, and melons are a few of the food crops in the Ozark Broadleaf Forest Province that will benefit from strong native bee populations that boost pollination efficiency. Incorporate different plants throughout the farm that provide food for native populations when targeted crops are not in flower.

Farmers have many opportunities to incorporate pollinator-friendly land management practices on their land which will benefit the farmer in achieving his or her production goals:

- Manage the use of pesticides to reduce the impact on native pollinators. Spray when bees aren't active (just after dawn) and choose targeted ingredients.
- Carefully consider the use of

herbicides. Perhaps the targeted weeds can provide needed food for pollinators.

- Minimize tillage to protect ground nesting pollinators.
- Ensure water sources are scattered throughout the landscape.
- Choose a variety of native plants to act as windbreaks, riparian buffers, and field borders throughout the farm.
- Plant unused areas of the farm with temporary cover crops that can provide food or with a variety of trees, shrubs, and flowers that provide both food and shelter for pollinators.
- Check with your local Natural Resources Conservation Service (NRCS) office to see what technical and financial support might be available to assist you in your effort to provide nectar, pollen, and larval food sources for pollinators on your farm.

# **FOOD SUPPLIES FOR**

BEES ARE CRITICAL

TO MAINTAINING

**STRONG HIVES** 

FOR ALMOND

**POLLINATION** 

THE FOLLOWING

WINTER.

-- DAN CUMMINGS. CHICO. CALIFORNIA ALMOND GROWER.



Ilustrations by Carolyn Vibber

### **PUBLIC LANDS**

FROM **HUMMINGBIRDS** TO BEETLES, TO BUTTERFLIES, **NATURE'S** POLLINATORS HELP **KEEP MIDEWIN'S** TALLGRASS PRAIRIE **RESTORATIONS FULL OF DIVERSE FLOWERING** PLANTS. INSECT MONITORING **PROVIDES A KEY** MEASURE OF OUR SUCCESS "

-- LOGAN LEE PRAIRIE SUPERVISOR, MIDEWIN NATIONAL TALLGRASS PRAIRIE



Public lands are maintained for specific reasons ranging from high impact recreation to conservation. In the Ozark Broadleaf Forest. forests have been converted from hardwood to pine, and cut for the development of second homes, resorts, and agriculture. Less disturbed natural areas can be augmented with plantings of native plant species. Existing plantings around buildings and parking areas should be evaluated to determine if pollinator-friendly plants can be substituted or added to attract and support pollinators. Public land managers have a unique opportunity to use their plantings as an education tool to help others understand the importance of pollinators in the environment through signs, brochures, and public programs.

In an effort to increase populations of pollinators the land manager can:

- Inventory and become knowledgeable of local pollinators.
- Provide connectivity between vegetation areas by creating corridors of perennials, shrubs, and trees that provide pollinators shelter and food as they move through the landscape.
- Maintain a minimum of lawn areas that support recreational needs.
- Restrict the use of pesticides and herbicides.
- Provide water sources in large open areas.
- Maintain natural meadows and openings that provide habitats for sun-loving wildflowers and grasses.
- Remove invasive species and encroaching shrubs and trees.





"A GARDEN IS
ONLY AS RICH AND
BEAUTIFUL AS THE
INTEGRAL HEALTH
OF THE SYSTEM;
POLLINATORS
ARE ESSENTIAL TO
THE SYSTEM - MAKE
YOUR HOME THEIR
HOME."

-- DERRY MACBRIDE NATIONAL AFFAIRS AND LEGISLATION CHAIRWOMAN, GARDEN CLUB OF AMERICA Gardeners have a wide array of plants to use in their gardens. Native plants, plants introduced from years of plant exploration from around the world, and plants developed by professional and amateur breeders can be found in garden centers, in catalogs, and on web-sites. Use your knowledge of pollinator needs to guide your choices.

- Choose a variety of plants that will provide nectar and pollen throughout the growing season.
- Resist the urge to have a totally manicured lawn and garden. Leave bare ground for ground nesting bees. Leave areas of dead wood and leaf litter for other insects.
- Strive to eliminate the use of all pesticides.
- Find local resources to help you in your efforts. Contact your local county extension agent or native plant society. Visit your regional botanic gardens and arboreta.

The scale of your plantings will vary but it is important to remember that you are trying to provide connectivity to the landscape adjacent to your property. Don't just look within your property boundaries. If your neighbor's property provides an essential element, such as water, which can be utilized by pollinators visiting your land, you may be able to devote more space to habitat elements that are missing nearby. It is best to use native plants which have evolved to support the needs of specific native pollinators. Some pollinators, however, are generalists and visit many different plants, both native and non-native. Be sure that any non-native plants you choose to use are not invasive. Remember that specialized cultivars sometimes aren't used by pollinators. Flowers that have been drastically altered, such as those that are double or a completely different color than the wild species, often prevent pollinators from finding and feeding on the flowers. In addition, some altered plants don't contain the same nectar and pollen resources that attract pollinators to the wild types.

• CAUTION: Take time to evaluate the source of your plant material. You want to ensure you get plants that are healthy and correctly identified. Your local native plant society can help you make informed decisions when searching for plants.



## **BLOOM PERIODS**



The following chart lists plants and the time they are in bloom throughout the growing seasons. Choose a variety of flower colors and make sure something is blooming at all times! Note for all charts: When more than one species of the same genus is useful, the genus name is followed by "spp."

Botanical Name	Common Name	March	April	May	June	July	Aug	Sept	Oct
				& Shrubs		,			
Aesculus glabra	Ohio buckeye		yellow-green	yellow-green					
Aesculus pavia	red buckeye		red	red					
Amelanchier arborea	common serviceberry	white	white						
Asimina triloba	pawpaw		reddish purple	reddish purple					
Callicarpa americana	American beautyberry				white	white			
Ceanothus americanus	New Jersey tea			white	white				
Cercis canadensis	redbud	pink	pink						
Chionanthus virginicus	white fringetree		white	white					
Crataegus crus-galli	cockspur hawthorn		white	white					
Fothergilla major	mountain witchalder		white	white					
Hamamelis vernalis	ozark witchhazel	yellow, red							
Hamamelis virginiana	American witchhazel								
Hydrangea arborescens	wild hydrangea		creamy white	creamy white					
Hypericum prolificum	shrubby St. Johnswort				yellow	yellow			
Ilex decidua	possumhaw		white	white					
Lindera benzoin	northern spicebush	yellow	yellow						
Liriodendron tulipifera	Yellow Poplar		greenish yellow, orange	greenish yellow, orange					
Magnolia tripetala	umbrella-tree			white	white				
Physocarpus opulifolius	common ninebark		white	white					
Prunus angustifolia	Chickasaw plum		white	white					
Rhododendron prinophyllum	early azalea		pink	pink					
Rhododendron viscosum	swamp azalea		white	white					
Rosa carolina	Carolina rose			pink	pink	pink			
Symphoricarpos orbiculatus	coralberry				pink	pink			
Vaccinium arboreum	farkleberry			white	white				
Vaccinium pallidum	blue ridge blueberry			white	white				
Viburnum dentatum	southern arrowwood		white	white					
Viburnum rufidulum	rusty nannyberry		white	white					
			Perennia	al Flowers					
Amorpha fruticosa	wild false indigo			purple	purple				
Amsonia tabernaemontana	eastern bluestar		pale blue	pale blue					
Aquilegia canadensis	eastern columbine	red, yellow	red, yellow						
Asclepias hirtella	green milkweed			green	green	green	green		
Asclepias purpurascens	purple milkweed			purple	purple	purple			
Asclepias tuberosa	butterfly milkweed			orange, yellow	orange, yellow	orange, yellow			
Asclepias variegata	white milkweed			white	white	white			
Baptisia alba	white wild indigo			white	white	white			
Baptisia sphaerocarpa	yellow wild indigo			yellow	yellow	yellow			
Camassia scilloides	Atlantic camas			pale blue	pale blue				
Chamaecrista fasciculata	partridge pea					yellow	yellow	yellow	yellow
Conoclinum coelestinum	blue mist flower						blue	blue	blue
Dalea candida	white prairie clover			white	white	white			
Dalea purpurea	purple prairie clover			purple	purple	purple			
Echinacea pallida	pale purple coneflower			pale purple	pale purple				
Echinacea paradoxa	Bush's coneflower			yellow	yellow				
Echinacea purpurea	eastern purple coneflower			purple	purple				

16

Pupersonance for features of course processes of the puperson of course processes of the puperson of course processes of the puperson of the p	Botanical Name	Common Name	March	April	May	June	July	Aug	Sept	Oct
General consecution control operated prefix to the control ope			Widicii	7 (5111	Way	Julic	July			
Contractive sections of support gration (chical contractive contra					nink white	nink white	nink white	рикізп рагріє	pilikisii purpie	pilikisii purpie
Secretarion consumbles Anterior account for the control of the con	•				pinity White	pinity trinte	printy trinte			blue
Helicitus expansivibus cuserowate cuserowate cuserowate cuserowate cuserowate cuserowate cuserowate white peaks with peak put the white peak cuserowate white peaks with peak put the white peak cuserowate white memory per cuserowate white peaks white peak peak peak peak peak peak peak pea				pink	pink	pink	pink			
Helmonrom culturantals				F	F	P	P	vellow	vellow	vellow
Absolution from the particle of white print, path bits of white, and white, a	-							,		
Section Profession   Section Profession   Section Profession Pro			white, pink, pale blue					· ·	,	,
The createst beautiful extended control list with professor black pellow pink, white pink pink pink pink pink pink pink pink			., .,		white, red	white, red	white, red	white, red	white, red	
Interpretation   Virginia info   Interpretation   Interpr	Ipomoea pandurata	white morning-glory			white, red	white, red	white, red	white, red	white, red	
American Arian Asspection Notes Asspective Asspective Notes Asspective Asspective Notes Asspective Asspecti	Iris cristata			blue, yellow	blue, yellow					
Lespecials injuried send lespetials per send les per sen	Iris virginica	Virginia iris		,		blue				
Listics assersed  Lethers sequences  Lethers sequences  Lethers sequences  Lethers sequences  Lethers sequences  Lethers asserted the sequences  Lethers as as asserted the sequences  Lethers as asserted the sequences  Lethers as	Lespedeza hirta	hairy lespedeza			pink, white	pink, white	pink, white			
Leofis systemous Lobers continued Lobers continued Lobers continued Monarda factulata Monarda factulat	Lespedeza virginica	slender lespedeza			pink, white	pink, white	pink, white			
Lobela cardinals Lobela sphilica Guestinal flower  Aforance faculace  Monards purcents Guarant mutativa  Guarant mutativa  Codes system  Codes system  Allocated faculace  Voltage voltages  Vol	Liatris aspera	tall blazing star					pinkish purple	pinkish purple	pinkish purple	
Interest of the part of the	Liatris squarrosa	scaly blazing star					pinkish purple	pinkish purple	pinkish purple	pinkish purple
Monarda fistalosa wild bergamot processor spotted bergamot pink pink pink pink pink pink pink pink	Lobelia cardinalis	cardinal flower							red	red
Monantia punctata Gounta huminus devil strages Quale stocker  Qual	Lobelia siphilitica	great blue lobelia							blue	blue
Opunita humilius Ovalis stricta Common ovalis Ovalis violece violet viol	Monarda fistulosa	wild bergamot			violet	violet	violet	violet		
Coals stricts Coals solution Coals Coal	Monarda punctata	spotted beebalm			pink	pink	pink	pink		
Perstemon arkansanus Perstemon arkansanus Perstemon arkansanus Perstemon arkansanus Perstemon diptalis back raspberry white white white white white white white white white  Rubes trivialis southern denderry white white  White	Opuntia humifusa	devil's tongue			yellow	yellow				
Perstemon arkansanus Perstemon digitalis Perstemon digitalis Pubus occidentalis Public occid	Oxalis stricta	common yellow oxalis		yellow	yellow	yellow				
Penstermon digitalis beard tongue white white white Rubus occidentalis black rappeary white white white Rubus strivialis Southen devberry white white white Pellous brown yellous blue blue blue blue blue blue blue blue	Oxalis violacea	violet woodsorrel		violet	violet	violet	violet			
Rubus occidentalis black replieny white wh	Penstemon arkansanus	Arkansas penstemon			white	white	white			
Rubus trivialis Rudbeckia hirta black-eyed susan Rudbeckia hirta black-eyed susan Rudbeckia hirta black-eyed susan Rudbeckia hirta black-eyed susan Solvia azurea azurea blus sage Blue Blue Blue Blue Blue Blue Blue Blu	Penstemon digitalis	beard-tongue			white	white	white			
Rudbeckia hirta  Rudbeckia trinba  black-eyed susan  Rudbeckia trinba  brown-eyed susan  Salvia azurea  azure blue sage  fire pink  red  Siliene virginica  Siliene virginica  Siliene virginica  Siliene virginica  Solidago caesia  weesth golderood  Solidago caesia  wereath golderood  Solidago curjoosa  Solidago rugosa  Solidago ururifolia  Sigelia manifandica  Symphyotrichum novae-angliae  Symphyotrichum novae-angliae  Symphyotrichum patens  Symphyotrichum galens  Symphyotrichum patens  Symphyotrichum	Rubus occidentalis	black raspberry	white	white						
Rudbeckia triloba brown-eyed susan Salvia azurea azure blue sage Silene virginica fire pink Silphium integricilum rosinweed Solidago caesia wreath goldenrod Solidago caesia wrinkdeleaf goldenrod Solidago causia wrinkdeleaf goldenrod Solidago cuminolia elmleaf goldenrod Symphyotrichum lateriflorum Symphyotrichum patens Symphyotri	Rubus trivialis	southern dewberry	white	white						
Salvia azurea azurea fire pink red blue blue blue blue blue blue blue blue	Rudbeckia hirta	black-eyed susan			yellow, brown	yellow, brown	yellow, brown	yellow, brown	yellow, brown	
Silene virginica fire pink rosinweed yellow	Rudbeckia triloba	brown-eyed susan				yellow, brown	yellow, brown	yellow, brown	yellow, brown	
Silphium integrifolium Solidago caesia wreath golderrod wreath golderrod solidago caesia wreath golderrod solidago odora anisescented golderrod solidago rugosa wrinkleleaf golderrod solidago rugosa wrinkleleaf golderrod solidago rugosa wrinkleleaf golderrod solidago rugosa solidago ulmifolia elmleaf golderrod spigelia marilandica indian pink red red red symphyotrichum lateriflorum calico aster symphyotrichum novae-angliae symphyotrichum novae-angliae symphyotrichum patens symphyotrichum patens late blue aster symphyotric	Salvia azurea	azure blue sage				blue	blue	blue	blue	blue
Solidago caesia wreath goldenrod anisescented goldenrod yellow yellow, pink yellow yell	Silene virginica	fire pink			red					
Solidago odora anisescented goldenrod winkleleaf goldenrod winkleleaf goldenrod elmleaf goldenrod elmleaf goldenrod elmleaf goldenrod winkleleaf goldenrod wyellow yellow	Silphium integrifolium	rosinweed				yellow	yellow	yellow		
Solidago rugosa wrinkleleaf goldenrod elmleaf goldenrod elmleaf goldenrod elmleaf goldenrod wyellow yellow	Solidago caesia	wreath goldenrod							yellow	yellow
Solidago ulmifolia elmleaf goldenrod indian pink red red white Symphyotrichum lateriflorum calico aster white Symphyotrichum novae-angliae New England aster purple purple Symphyotrichum oblongifolium aromatic aster blue aster symphyotrichum patens late blue aster symphyotrichum patens late blue aster symphyotrichum pilosum common white aster white white Tephrosia virginiana goat's rue yellow, pink yellow purple yellow	Solidago odora	anisescented goldenrod							yellow	yellow
Spigelia marilandica indian pink red red white white Symphyotrichum lateriflorum calico aster purple purple purple symphyotrichum novae-angliae Symphyotrichum patens late blue aster blue Symphyotrichum pilosum common white aster white white white Tephrosia virginiana goat's rue yellow, pink yellow, pink yellow, pink purple purple purple purple purple purple purple purple verbesina helianthoides yellow crownbeard yellow crownbeard wisolet violet violet violet Vines	Solidago rugosa	wrinkleleaf goldenrod							yellow	yellow
Symphyotrichum lateriflorum Symphyotrichum novae-angliae Symphyotrichum novae-angliae Symphyotrichum patens Symphyotrichum patens Symphyotrichum patens Symphyotrichum patens Symphyotrichum pilosum Common white aster Symphyotrichum pilosum Symphyotrichum pilosum Common white aster Symphyotrichum pilosum Tradescantia ohiensis bluejacket pink, blue pink, blue pink, blue purple	Solidago ulmifolia	elmleaf goldenrod							yellow	yellow
Symphyotrichum novae-angliae Symphyotrichum patens Iate blue aster Symphyotrichum patens Iate blue aster Symphyotrichum pilosum Common white aster Symphyotrichum pilosum Tradescantia ohiensis bluejacket Perbena stricta New England aster pale blue pale blue blue blue Symphyotrichum pilosum pogat's rue pink, blue pink, blue pink, blue pink, blue pink, blue purple	Spigelia marilandica	indian pink		red	red					
Symphyotrichum oblongifolium Symphyotrichum patens late blue aster Symphyotrichum pilosum Common white aster White Tephrosia virginiana goat's rue Julea pink, blue pink, blue pink, blue pink, blue purple	Symphyotrichum lateriflorum	calico aster							white	white
Symphyotrichum patens Symphyotrichum pilosum Common white aster White  Tephrosia virginiana goat's rue pink, blue pink, blue pink, blue purple	Symphyotrichum novae-angliae	New England aster							purple	purple
Symphyotrichum pilosum common white aster yellow, pink yellow pink, blue pink, blue pink, blue purple purple purple purple purple yellow ye	Symphyotrichum oblongifolium	aromatic aster							pale blue	pale blue
Tephrosia virginiana goat's rue yellow, pink yellow pink, blue pink, blue purple purple purple purple purple yellow yel	Symphyotrichum patens	late blue aster							blue	blue
Tradescantia ohiensis bluejacket pink, blue pink, blue purple pur	Symphyotrichum pilosum	common white aster							white	white
Verbena stricta     hoary verbena     purple     purple     purple     purple       Verbesina helianthoides     yellow crownbeard     yellow     yellow     yellow       Vernonia missurica     Missouri ironweed     purple     purple     purple       Viola pedata     bird's-foot violet     violet     violet	Tephrosia virginiana	goat's rue			yellow, pink	yellow, pink				
Verbesina helianthoides     yellow crownbeard     yellow     yellow     yellow       Vernonia missurica     Missouri ironweed     purple     purple       Viola pedata     bird's-foot violet     violet     violet	Tradescantia ohiensis	bluejacket		pink, blue	pink, blue					
Vernonia missurica     Missouri ironweed     purple     purple     purple       Viola pedata     bird's-foot violet     violet     violet	Verbena stricta	hoary verbena			purple	purple	purple	purple	purple	
Viola pedata bird's-foot violet violet violet Vines	Verbesina helianthoides	yellow crownbeard						yellow	yellow	yellow
Vines	Vernonia missurica	Missouri ironweed						purple	purple	purple
	Viola pedata	bird's-foot violet		violet	violet					
				Vi	nes					
	Bignonia capreolata	cross vine		orange, yellow	orange, yellow	orange, yellow				
Gelsemium sempervirens yellow jasmine yellow yellow yellow		yellow jasmine	yellow							
Lonicera sempervirens red trumpet honeysuckle red red red red red red						red	red	red	red	red
Parthenocissus quinquefolia Virginia creeper greenish yellow greenish yellow	Parthenocissus quinquefolia	Virginia creeper				greenish yellow	greenish yellow			
Passiflora incarnata passion flower white, purple white, purple white, purple white, purple white, purple								white, purple	white, purple	white, purple
Wisteria frutescens American wisteria purple, white purple, white purple, white	Wisteria frutescens	American wisteria		purple, white	purple, white					



# PLANTS THAT ATTRACT POLLINATORS FOR THE OZARK BROADLEAF FOREST



The following chart lists plants that attract pollinators. It is not exhaustive, but provides guidance on where to start. Annuals, herbs, weeds, and cover crops provide food and shelter for pollinators, too.

Botanical Name	Common Name	Color	Ht.	Flower Season	Sun	Soil	Visitation by Pollinator
			Trees 8	Shrubs			
Aesculus glabra	Ohio buckeye	yellow-green	20-30'	April-May	partial shade, shade	moist	bees
Aesculus pavia	red buckeye	red	4-16′	April-May	partial sun to shade	moist, rich soil	hummingbirds, bees
Amelanchier arborea	common serviceberry	white	15-20′	March-April	sun to partial sun	moist	bees
Asimina triloba	pawpaw	reddish purple	20′	April-May	shade	moist, rich soil	flies
Callicarpa americana	American beautyberry	white	1.5-6′	June-July	sun to partial shade	moist	bees, butterflies, flies
Ceanothus americanus	New Jersey tea	white	12-24"	May-June	sun to partial shade	dry, well-drained	bees, butterflies
Cercis canadensis	redbud	pink	8-15′	March-April	sun to partial shade	moist to dry, well-drained	bees
Chionanthus virginicus	white fringetree	white	12-20′	April-May	sun to partial shade	moist, well-drained	moths
Crataegus crus-galli	cockspur hawthorn	white	12-20′	April-May	sun to partial shade	moist to dry, well-drained	bees, beetles, flies
Fothergilla major	mountain witchalder	white	4-6′	April-May	sun to partial shade	moist, well-drained	bees
Hamamelis vernalis	ozark witchhazel	yellow, red	8-12'	Jan-March	partial shade, shade	wet to moist	moths
Hamamelis virginiana	American witchhazel	yellow	12-20′	Nov-Dec	shade	moist to dry, well-drained	moths
Hydrangea arborescens	wild hydrangea	creamy white	3-4'	April-May	shade	moist, rich soil	bees, beetles, flies
Hypericum prolificum	shrubby St. Johnswort	yellow	2-3'	June-July	sun	moist, well-drained	bees, beetles, flies
Ilex decidua	possumhaw	white	15-20′	April-May	sun	moist, well-drained	flies
Lindera benzoin	northern spicebush	yellow	5-7′	March-April	partial shade to shade	moist	bees, butterflies
Liriodendron tulipifera	Yellow Poplar	greenish-yellow, orange	120′	April-May	sun to partial shade	moist	beetles
Magnolia tripetala	umbrella-tree	white	30'	May-June	partial shade to shade	moist, well-drained	beetles
Physocarpus opulifolius	common ninebark	white	4-6'	April-May	sun to shade	moist	bees, beetles, flies
Prunus angustifolia	Chickasaw plum	white	12-16'	April-May	sun to partial shade	moist to dry, well-drained	bees, beetes, mes
Rhododendron prinophyllum	early azalea	pink	5-9'	April-May	sun to partial shade	moist to dry, well-drained	bees
Rhododendron viscosum	swamp azalea	white	2-15'	April-May	sun to partial shade	wet to moist	bees
Rosa carolina	Carolina rose		10-18"	. ,		moist to dry, well-drained	bees, beetles, flies
Symphoricarpos orbiculatus	coralberry	pink	2-4'	May-July June-July	sun partial shade to shade	moist to dry, well-drained	bees, beetes, mes
Vaccinium arboreum	,		4-8'	,		,	bees
	farkleberry	white	10-18"	May-June	sun to partial shade	dry, well-drained	
Vaccinium pallidum	blue ridge blueberry	white		May-June	partial shade to shade	moist to dry, well-drained	bees
Viburnum dentatum	southern arrowwood	white	10-16′	April-May	sun to partial shade	moist	bees, beetles, flies
Viburnum rufidulum	rusty nannyberry	white	10-20'	April-May	sun to partial shade	moist	bees, beetles, flies
			Perennia	l Flowers			
Amorpha fruticosa	wild false indigo	purple	8-12′	May-June	partial shade to shade	wet to moist	bees
Amsonia tabernaemontana	eastern bluestar	pale blue	24-36"	April-May	sun to partial shade	moist	bees
Aquilegia canadensis	eastern columbine	red, yellow	14-22"	March-April	partial shade to shade	moist	hummingbirds, bees
Asclepias hirtella	green milkweed	green	18-26"	May-Aug	sun to partial shade	moist to dry, well-drained	bees, wasps, butterflies
Asclepias purpurascens	purple milkweed	purple	30-40"	May-July	sun to partial shade	moist	bees, wasps, butterflies
Asclepias tuberosa	butterfly milkweed	orange, yellow	16-28"	May-July	sun	moist to dry, well-drained	bees, wasps, butterflies, hummingbird
Asclepias variegata	white milkweed	white	30-36"	May-July	sun to partial shade	moist	bees, butterflies
Baptisia alba	white wild indigo	white	30-60"	May-July	sun	moist to dry	bees
Baptisia sphaerocarpa	yellow wild indigo	yellow	30-36"	May-July	sun	moist to dry	bees
Camassia scilloides	Atlantic camas	pale blue	18-24"	May-June	sun to partial shade	moist to dry	bees, beetles, flies, hawkmoths
Chamaecrista fasciculata	partridge pea	yellow	36-60"	July-Oct	sun	moist	bees
Conoclinum coelestinum	blue mist flower	blue	24-36′	Aug-Oct	sun to partial shade	wet to moist	bees, beetles, flies, butterflies
Dalea candida	white prairie clover	white	12-18"	May-July	sun	moist to dry, well-drained	bees
Dalea purpurea	purple prairie clover	purple	12-18"	May-July	sun	moist to dry, well-drained	bees
Echinacea pallida	pale purple coneflower	pale purple	20-30"	May-June	sun	moist to dry, well-drained	bees, butterflies

•		
•	И	
י נ	M	ı
<b>י</b>		
2		
		٦

Botanical Name	Common Name	Color	Ht.	Flower Season	Sun	Soil	Visitation by Pollinator
Echinacea purpurea	eastern purple coneflower	purple	20-30"	May-June	sun	moist to dry, well-drained	bees, butterflies
Eupatoriadelphus fistulosus	joe-pye-weed	pinkish-purple	6-10′	Aug-Oct	sun to partial shade	wet to moist	bees, beetles, flies, butterflies
Gaura longiflora	longflower beeblossum	pink, white	6-8'	May-July	sun	moist to dry, well-drained	bees, moths, hummingbirds
Gentiana saponaria	soapwort gentian	blue	24-36"	Oct-Nov	sun to partial shade	moist	bees
Glandularia canadensis	rose mock vervain	pink	20-24"	April-July	sun to partial shade	moist to dry, well-drained	bees, wasps, hawkmoths
Helianthus angustifolius	swamp sunflower	yellow	5-6"	Aug-Oct	sun	moist to dry, well-drained	bees, beetles, butterflies
Helenium autumnale	sneezeweed	yellow	20-30"	Aug-Oct	sun	moist to dry, well-drained	bees, beetles, butterflies
Hepatica nobilis	hepatica	white, pink, pale blue	2-4"	March	partial shade to shade	moist	bees
Hibiscus laevis	smooth rose-mallow	white, red	5-6′	May-Sept	sun to partial shade	wet to moist	bees, hummingbirds
Ipomoea pandurata	white morning-glory	white, red	5-10′	May-Sept	sun	moist	bees
Iris cristata	dwarfed crested iris	blue, yellow	3-5"	April-May	shade	moist, well-drained	bees
Iris virginica	Virginia iris	blue	2-3'	May-June	sun to partial shade	wet	bees
Lespedeza hirta	hairy lespedeza	pink, white	3-4'	May-July	sun	moist to dry, well-drained	bees
Lespedeza virginica	slender lespedeza	pink, white	18-24"	May-July	sun	moist to dry, well-drained	bees
Liatris aspera	tall blazing star	pinkish-purple	3-5'	July-Sept	sun	moist to dry, well-drained	bees. butterflies, flies
Liatris squarrosa	scaly blazing star	pinkish-purple	2-3'	July-Oct	sun	moist to dry, well-drained	bees, butterflies, flies
Lobelia cardinalis	cardinal flower	red	2-5'	Sept-Oct	sun to partial shade	wet to moist	bees, butterflies, hummingbirds
Lobelia siphilitica	great blue lobelia	blue	2-5'	Sept-Oct	sun to partial shade	wet to moist	bees, butterflies, hummingbirds
Monarda fistulosa	wild bergamot	violet	3-6'	May-Aug	sun to partial shade	moist to dry, well-drained	bees, butterflies, hawkmoths
Monarda punctata	spotted beebalm	pink	30-36"	May-Aug	sun to partial shade	moist to dry, well-drained	bees, butterflies
Opuntia humifusa	devil's tongue	yellow	4-12"	May-June	sun to partial shade	moist to dry, well-drained	bees
Oxalis stricta	common yellow oxalis	yellow	6-12"	April-June	partial shade to shade	moist to dry, wen dramed	bees
Oxalis violacea	violet woodsorrel	violet	3-4"	·	partial shade to shade	moist	bees
				April July			
Penstemon arkansanus	Arkansas penstemon	white	24-30"	May-July	sun to partial shade	moist	bees, butterflies, moths, hummingbirds
Penstemon digitalis	beard-tongue	white	24-36"	May-July	sun to partial shade	moist	bees, butterflies, moths, hummingbirds
Rubus occidentalis	black raspberry	white	36-40" arching	March-April	sun to partial shade	moist	bees
Rubus trivialis	southern dewberry	white	3-5' trailing	March-April	sun to partial shade	moist	bees
Rudbeckia hirta	black-eyed susan	yellow brown	18-24"	May-Sept	sun to partial shade	moist to dry	bees, flies, butterflies, beetles
Rudbeckia triloba	brown-eyed susan	yellow, brown	3-5'	June-Sept	sun to partial shade	moist to dry	bees, flies
Salvia azurea	azure blue sage	blue	4-6'	June-Oct	sun	moist to dry, well-drained	bees
Silene virginica	fire pink	red	12-16"	May	partial shade to shade	moist to dry, well-drained	butterflies, hummingbirds
Silphium integrifolium	rosinweed	yellow	4-6'	June-August	sun to partial shade	moist to dry, well-drained	bees
Solidago caesia	wreath goldenrod	yellow	24-36"	Sept-Oct	partial shade to shade	moist to dry, well-drained	bees, beetles, butterflies
Solidago odora	anisescented goldenrod	yellow	24-36"	Sept-Oct	sun to partial shade	moist to dry, well-drained	bees, beetles, butterflies
Solidago rugosa	wrinkleleaf goldenrod	yellow	4-6′	Sept-Oct	sun to partial shade	moist to dry, well-drained	bees, beetles, butterflies
Solidago ulmifolia	elmleaf goldenrod	yellow	24-36"	Sept-Oct	partial shade to shade	moist to dry, well-drained	bees, beetles, butterflies
Spigelia marilandica	indian pink	red	16-24"	April-May	sun to shade	moist, well-drained	hummingbirds
Symphyotrichum lateriflorum	calico aster	white	30-36"	Sept-Oct	sun to partial shade	moist, well-drained	bees, wasps, flies, butterflies, beetles
Symphyotrichum novae-angliae	New England aster	purple	30-40"	Sept-Oct	sun to partial shade	moist, well-drained	bees, butterflies, flies
Symphyotrichum oblongifolium	aromatic aster	pale blue	30-36"	Sept-Oct	partial shade to shade	moist, well-drained	bees, butterflies, flies
Symphyotrichum patens	late blue aster	blue	24-36"	Sept-Oct	partial shade to shade	moist, well-drained	bees, butterflies, flies
Symphyotrichum pilosum	common white aster	white	36-48"	Sept-Oct	sun to partial shade	moist, well-drained	bees, wasps, flies, butterflies, beetles
Tephrosia virginiana	goat's rue	yellow, pink	24-30"	May-June	sun to partial shade	dry, well-drained	bees
Tradescantia ohiensis	bluejacket	pink, blue	16-20"	April-May	sun to partial shade	moist, well-drained	bees, flies
Verbena stricta	hoary verbena	purple	18-24"	May-Sept	sun to partial shade	moist to dry, well-drained	bees, wasps, flies, butterflies
Verbesina helianthoides	yellow crownbeard	yellow	36-48"	August-Oct	partial shade to shade	moist	bees, wasps
Vernonia missurica	Missouri ironweed	purple	4-6′	August-Oct	sun to partial shade	moist to dry	bees, butterflies
Viola pedata	bird's-foot violet	violet	2-4"	April-May	sun to partial shade	dry, well-drained	bees, butterflies
			Vi	nes			
Bignonia capreolata	cross vine	orange, yellow	to 50'	April-June	partial shade to shade	moist	hummingbirds
Gelsemium sempervirens		yellow	to 8'	March-May	sun to partial shade	moist	bees
	yellow jasmine	,			·		
Lonicera sempervirens	red trumpet honeysuckle	red	to 12'	April-Oct	partial shade to shade	moist	hummingbirds
Parthenocissus quinquefolia	Virginia creeper	greenish yellow	to 50'	June-July	sun to partial shade	moist 	beetles
Passiflora incarnata	passion flower	white, purple	to 20'	June-Oct	sun to partial shade	moist	bees, flies, beetles
Wisteria frutescens	American wisteria	purple, white	to 30'	April-June	sun to shade	moist	bees

# HABITAT HINTS

# FOR THE OZARK BROADLEAF FOREST

HABITAT REQUIREMENTS FOR BEE-POLLINATED GARDEN FLOWERS AND CROPS											
	Bumble	Digger	Lg Carpenter	Sm Carpenter	Squash/ Gourd	Leafcutter	Mason	Sweat	Plasterer	Yellow- faced	Andrenid
FLOWERS											
Catalpa			Х								
Catnip	Х	Х					х				
Clover		х									Х
Columbine	Х										
Cow parsley										Х	
Goldenrod	Х	Х				Х		Х			
Impatiens	Х										
Irises	х		Х								
Lavender	х	х	Х			Х					
Milkwort								Х			
Morning glory				Х							
Penstemon	Х	Х					Х				
Passion flowers			Х								
Phacelia	Х	х		Х		Х	х	х	Х		Х
Potentilla										х	
Rose	Х		Х				х	Х		Х	
Salvia	Х	Х	Х			Х	Х				
Saxifrages								Х		Х	
Sorrel				Х							
Sunflowers	Х	Х	Х	Х		Х		Х	Х		Х
Violet								Х			Х
Wild Mustard		Х							Х		
Willow catkins									Х		Х
					CROPS						
Almond	Х						Х				Х
Apple							Х				
Blueberry	Х	Х									Х
Cherry							Х				Х
Eggplant	Х		Х					Х			
Gooseberry	Х										Х
Legumes	Х	Х				Х		Х			
Water melon	х							Х			
Squash/ Pumpkins/ Gourds			Х		Х						
Tomatoes	Х	Х	Х					Х			
Thyme	х	Х					Х	Х		Х	



#### HABITAT AND NESTING REQUIREMENTS:



#### **Bumble Bees:**

Abandoned mouse nests, other rodent burrows, upside down flower pots, under boards, and other human-made cavities. Colonies are founded by a queen in the spring and don't die out in the fall. New queens mate then and overwinter in a sort of hibernation. Bumble bees are usually active during the morning hours and forage at colder temperatures than honey bees, even flying in light rain.

#### Large carpenter bees:

Soft dead wood, poplar, cottonwood or willow trunks and limbs, structural timbers including redwood. Depending on the species, there may be one or two brood cycles per year. These bees can be active all day even in the hottest weather.

#### Digger bees:

Sandy soil, compacted soils, bank sides. Anthophorid bees (now in the Apidae) are usually active in the morning hours, but can be seen at other times.

#### Small carpenter bees:

Pithy stems including roses and blackberry canes. These bees are more active in the morning but can be found at other times.

#### **Squash and Gourd bees:**

Sandy soil, may nest in gardens (where pumpkins, squash and gourds are grown) or pathways. These bees are early risers and can be found in pumpkin patches before dawn. Males often sleep in the wilted flowers.

#### Leafcutter bees:

Pre-existing circular tunnels of various diameters in dead but sound wood created by emerging beetles, some nest in the ground. Leave dead limbs and trees to support not just pollinators but other wildlife. Leafcutter bees can be seen foraging throughout the day even in hot weather.

#### Mason bees:

Pre-existing tunnels, various diameters in dead wood made by emerging beetles, or human-made nesting substrates, drilled wood boards, paper soda straws inserted into cans attached to buildings. Mason bees are generally more active in the morning hours.

#### Sweat bees:

Bare ground, compacted soil, sunny areas not covered by vegetation. Like most bees, sweat bees forage for pollen earlier in the morning and then for nectar later.

#### Plasterer or cellophane bees:

Bare ground, banks or cliffs. Colletid bees can be active in the morning or later in the day.

#### Yellow-faced bees:

In dead stems. These bees are more active during morning hours.

#### **Andrenid bees:**

Sunny, bare ground, sand soil, under leaf litter or in soil in banksides and cliffs. These generally spring-active bees are most commonly seen on flowers during the morning when pollen and nectar resources are abundant.

"MONARCH
BUTTERFLIES
NEVER FAIL TO
CATCH THE
VISITOR'S EYE
AND ALWAYS
LEAD TO
A TEACHABLE
MOMENT."

-- Logan lee, prairie supervisor midewin national tallgrass prairie

### A BASIC CHECKLIST

# BECOME FAMILIAR WITH POLLINATORS IN YOUR LANDSCAPE.

- **W** Watch for activity throughout the day and the seasons.
- Keep a simple notebook of when and what comes to your garden. NOTE: It is not necessary to identify each species when you first get started. Simply note if it is a bee that likes the yellow flower that blooms in the fall.
- **%** Consult a local field guide or web site when you are ready to learn more details.

# ADD NATIVE PLANTS TO ATTRACT MORE NATIVE POLLINATORS.

- **%** List the plants you currently have in your landscape.
- Determine when you need additional flowers to provide nectar and pollen throughout the growing season.
- Add plants that provide additional seasons of bloom, create variable heights for shelter, and attract the types of pollinators you want.
- Mon't forget to include host plants that provide food and shelter for larval development.
- Contact your local native plant society or extension agent for more help.

# USE POLLINATOR FRIENDLY LANDSCAPE PRACTICES TO SUPPORT THE POLLINATORS YOU ATTRACT.

- W Use Integrated Pest Management Practices to address pest concerns.
- Tolerate a little mess leave dead snags and leaf litter, keep areas bare for ground nesting insects, and leave some weeds that provide food for pollinators.
- Provide safe access to clean water.

# NOTICE THE CHANGES THAT YOU HAVE HELPED TO CREATE!



**RESOURCES** 

Many books, websites, and people were consulted to gather information for this guide. Use this list as a starting point to learn more about pollinators and plants in your area.

#### **BAILEY'S ECOREGION MAPS**

USDA Forest Service http://www.fs.fed.us/land/ ecosysmgmt/ecoregl\_home.html

#### POLLINATION/POLLINATORS

Pollinator Partnership www.pollinator.org

Coevolution Institute www.coevolution.org

Natural Resources Conservation Service www.nrcs.usda.gov

North American Pollinator Protection Campaign www.nappc.org

USDA Forest Service www.fs.fed.us/wildflowers/pollinators/

Wild Farm Alliance www.wildfarmalliance.org

Xerces Society Pollinator Program www.xerces.org
Shepherd, MD, S. Buchmann,
M. Vaughan, and S. Black.
2003. Pollinator Conservation
Handbook. Xerces Society for
Invertebrate Conservation.
Portland. OR.

Illinois Natural History Survey www.inhs.uiuc.edu

Buchmann, S.L. and G.P. Nabhan. 1997. *The Forgotten Pollinators* Island Press: Washington, DC. Committee on the Status of Pollinators in North America. 2007. Status of Pollinators in North America The National Academies Press: Washington, DC.

#### **NATIVE PLANTS**

Plant Conservation Alliance www.nps.gov/plants

Seeds of Success www.nps.gov/plants/sos

Lady Bird Johnson Wildflower Center

www.wildflower.org/plants/

USDA Hardiness Zone Map www.usna.usda/Hardzone/

U.S. National Arboretum www.usna.usda.gov/Hardzone/ ushzmap.html

USDA, NRCS. 2007. The PLANTS Database www.plants.usda.gov, 19 July, 2007 National Plant Data Center, Baton Rouge, LA 70874-4490 USA

#### **NATIVE BEES**

# National Sustainable Information Service

"Alternative Pollinators: Native Bees" by Lane Greer, NCAT Agriculture Specialist, Published 1999, ATTRA Publication #IP126 www.attra.ncat.org/attra-pub/ nativebee.html

Agriculture Research Service Plants Attractive to Native Bees table www.ars.usda.gov/Research/docs. htm?docid=12052

Christopher O'Toole and Anthony Raw. 1999. Bees of the World. Blandford. London, UK.

#### **BUTTERFLIES AND MOTHS**

Opler, Paul A., Harry Pavulaan, Ray E. Stanford, Michael Pogue, coordinators. 2006. Butterflies and Moths of North America. Bozeman, MT: NBII Mountain Prairie Information Node. www.butterfliesandmoths.org/ (Version 07192007)

Jim Brock and Kenn Kaufman. 2003. Butterflies of North America. Houghton Mifflin. New York, NY.

North American Buterfly Association www.naba.org

#### **FEEDBACK**

We need your help to create better guides for other parts of North America. Please e-mail your input to **feedback@pollinator.org** or fax to 415-362-3070.

- **%** How will you use this guide?
- Do you find the directions clear? If not, please tell us what is unclear.
- **%** Is there any information you feel is missing from the guide?
- **%** Any other comments?

THANK YOU
FOR TAKING
THE TIME TO HELP!

























**RESEARCH AND WRITING:** 

ELIZABETH L. LEY SPEPHEN BUCHMANN, PH.D. LARRY STRITCH, PH.D. GIL SOLTZ

**EDITORIAL:** 

LAURIE DAVIES ADAMS
AND LARRY STRITCH, PH.D.

PRODUCTION SUPERVISION:

**GIL SOLTZ** 

**DESIGN:** 

**MARGUERITE MEYER** 

#### **CONCEPT REVIEW:**

American Farm Bureau Federation, Ron Gaskell
Bureau of Land Management, Peggy Olwell, Carol Spurrier,
Mary Byrne, Mary Tisdale, Elizabeth Wooster
National Garden Association, Susanne DeJohn
Plant Conservation Alliance – Edward Fletcher, Jean Giblette,

Plant Conservation Alliance – Edward Fletcher, Jean Giblette Mary Ann Lawler, Ron Smith

Smithsonian Institute, Department of Botany, Gary Krupnick, Ph.D.

USDA - CSREES, Greg Crosby, Ph.D., Leslie Gilbert, Ph.D.

USDA - Forest Service, David Pivorunas, Larry Stritch, Ph.D.

USDA - Natural Resource Conservation Service, Doug Holy, Hilda Diaz-Soltero

USDOI - US Fish and Wildlife Service, Karen Anderson, Don MacLean, Patricia DeAngelis, Ph.D.

USGS - Steve Hilburger, Elizabeth Sellers

#### PHOTO CONTRIBUTORS:

Lew Scharpf; www.pbase.com/lejun

#### **ILLUSTRATIONS:**

Carolyn Vibbert

For a copy of this brochure, or for another region, visit www.pollinator.org

The Pollinator Partnership<sup>TM</sup>/North American Pollinator Protection Campaign